www.smcmvcd.org

### FINANCE/POLICY COMMITTEE MEETING OF THE BOARD OF TRUSTEES LOCATION: TELECONFERENCE – SEE BELOW

**July 5, 2022** 

### 5:30 PM

### **AGENDA**

The Finance Committee is not a decision-making body and can only make recommendations to the Board. All decisions are made by the full Board at the monthly meeting of the Board of Trustees.

### IMPORTANT NOTICE REGARDING COVID-19 AND TELECONFERENCED MEETINGS:

Based on the authority under AB 361 and the guidance from the County Public Health Officer and the CDC to minimize the spread of the coronavirus, please note the following changes to the District's ordinary meeting procedures:

- The District's Board Room is not open to the public at this time.
- The meeting will be conducted via teleconference using Zoom.
- All members of the public seeking to observe and/or to address the local legislative body may participate in the meeting telephonically or otherwise electronically in the manner described below.

#### HOW TO OBSERVE THE MEETING:

**Telephone:** Listen to the meeting live by calling Zoom at (408) 636-0968 or (669) 900-6833.

Enter the Meeting ID# 650-344-8592 followed by the pound (#) key. More phone numbers can be found on

Zoom's website at https://zoom.us/u/abb4GNs5xM if the line is busy.

**Computer:** Watch the live streaming of the meeting from a computer by navigating to

https://zoom.us/j/6503448592 using a computer with internet access that meets Zoom's system requirements (see

https://support.zoom.us/hc/en-us/articles/201362023-System-Requirements-for-PC-Mac-and-Linux)

Mobile: Log in through the Zoom mobile app on a smartphone and enter Meeting ID# 650-344-8592.

#### ACCESSIBILITY INFORMATION:

Board Meetings are accessible to people with disabilities and others who need assistance. Individuals who need special assistance or a disability-related modification or accommodation (including auxiliary aids or services) to observe and/or participate in this meeting and access meeting-related materials should contact Brian Weber, District

Manager, at least 48 hours before the meeting at (650) 344-8592 or <a href="mailto:bweber@smcmvcd.org">bweber@smcmvcd.org</a>. Advanced notification will enable the District to swiftly resolve such requests to ensure accessibility.

#### **PUBLIC RECORDS:**

Public records that relate to any item on the open session agenda for a meeting are available for public inspection. Those records that are distributed after the agenda posting deadline for the meeting are available for public inspection at the same time, they are distributed to all or a majority of the members of the Board. The Board has designated the District's website located at <a href="https://www.smcmvcd.org/board-meetings">https://www.smcmvcd.org/board-meetings</a> as the place for making those public records available for inspection. The documents may also be obtained by calling the District Manager.

### 1. CALL TO ORDER

### 2. ROLL CALL

Mason Brutschy (Chair), Town of Atherton	
Muhammad Baluom, City of Millbrae	
Ray Williams, Town of Portola Valley	
Robert Riechel, City of San Bruno	
Carolyn Parker, City of Brisbane	
Kati Martin, City of Half Moon Bay	

#### 3. PUBLIC COMMENTS AND ANNOUNCEMENTS

This time is reserved for members of the public to address the Finance Committee of the Board relative to matters of the Committee not on the agenda. No action may be taken on non-agenda items unless authorized by law. Comments will be limited to three minutes per person (or six minutes where a translator is used).

### 4. REGULAR AGENDA

A. Review Preliminary Financial Report for FY 2021-22 as of May 31, 2022.

Report by: Finance Director Richard Arrow, CPA

**ACTION:** Motion to recommend the Board approve Financial Report for FY 2021-22 as of May 31, 2022

**B.** Consider recommending the Board approve the budgeted Capital purchase of a QuantStudio 5 Real-Time PCR System

Report by: District Manager Brian Weber

**ACTION:** Motion to recommend the Board approve the purchase of a QuantStudio 5 Real-Time PCR System

**C.** Oral report on architectural plans relative to property located at 1415. N. Carolan, Burlingame

Report by: District Manager Brian Weber



Protecting public health since 1916

www.smcmvcd.org

fax (650) 344-3843

Item 4A

### **Monthly Financial Report Month Ending May** 2022

Staff Recommendation: Motion to recommend approval of the May 31, 2022, Financial Report.

### Statement of Revenues, Expenditures and Change in Fund Balance

Total revenues received from July 1 through May 31, 2022 (YTD) were \$ 10.2 million; total expenditures YTD were \$ 12.1 million; and the change in fund balance was (\$1.9 million). The District had \$ 8.7 million in cash available in County Treasury.

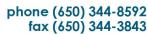
	General		Capital		Total
		Fund		Fund	Funds
Beginning Fund Balance 7/1/2021:	\$	10,260,379	\$	1,022,269	\$ 11,282,647
Revenues/Resources	\$	10,180,478	\$	6,618	\$ 10,187,095
Due To (From) Funds	\$	(7,538,838)	\$	7,538,838	\$ -
Expenditures	\$	4,324,671	\$	7,749,505	\$ 12,074,176
Change in Fund Balance		(1,683,032)		(204,049)	\$ (1,887,080)
* Ending Fund Balance	\$	8,577,347	\$	818,220	\$ 9,395,567

* Components of Fund Balance:			
Nonspendable (Inventory)	\$ 143,930.00	\$ -	\$ 143,930.00
Assigned (Capital Improvements)	-	818,220	818,220
Public Health Emergency Fund	800,000	-	800,000
Natural Disaster Emergency Fund	650,000	-	650,000
Real Property Acquisiton Fund	1,134,670	-	1,134,670
Unrestricted Fund Balance	5,848,747	-	5,848,747
Total	\$ 8,577,347	\$ 818,220	\$ 9,395,567

### **Budget Variances**

### Revenues

Actual revenues received through May 2022 were over budget by \$ 314,878 resulting from increased ERAF Rebate and Redevelopment Pass Through (\$ 259,628) and decreased Interest and Other Revenue (\$ 43,771), decreased Program Revenue (\$ 11,442), increased Grant Revenue (\$ 46,848), and increased Property Tax Revenue (\$63,615).



www.smcmvcd.org



### Expenditures

Expenditures through May 2022 were under budget by \$ 1,469,890 primarily due to the timing of expenditures contained in the table below:

	Over/		% of YTD	
Budget Category	Under	Variance	Budget	Explanation
Salaries & Wages	Under	\$264,587	89.7%	Timing of payroll and position vacancies
				Workers Comp. higher then budget and
Employee Benefits	Over	\$18,875	102.4%	timing of HRA Payments
Administration	Under	\$41,256	92.4%	Timing of professional and legal services
Capital Improvements	Under	\$1,115,059	87.4%	Timing of Capital purchases
Utilities	Under	\$26,190	68.8%	Timing of utility, phone, & mobile dev.
Operations	Over	\$18,747	109.1%	Timing of pesticide and other expenses
Computer Hardware & Software	Under	\$16,699	76.8%	Timing of Mapvision Licenses

The Board's budget level of control is at the category level, for example Salaries, Benefits, Admin., Operations, etc. The above table provides explanations for variances over \$15,000.

#### Questions

Please direct all inquiries related to this financial reporting package to the District Manager, Brian Weber, before the board meeting to allow for adequate research. He can be reached at the District office at (650) 344-8592 or via email at <a href="mailto:bweber@smcmvcd.org">bweber@smcmvcd.org</a>.

### **Approval**

This month's financial statements are fairly presented. The District Manager and Finance Director approved all disbursements and the monthly bank reconciliation. A Board Officer and the District Manager signed all checks.

fax (650) 344-3843



Protecting public health since 1916 www.smcmvcd.org

#### Attachments:

- 1. Statement of Financial Position/Balance Sheet
- 2. Statement of Revenues, Expenditures and Change in Fund Balance
- 3. <u>Budget Variance Reports</u>

Month

YTD

YTD compared with adopted budget

### 4. Accounts Receivable Aging Summary

On the May 2022 summary, accounts receivable outstanding greater than 90 days total is \$ 1,165 primarily consisting of amounts due San Francisco International Airport (\$ 1,020), and Silicon Valley Clean Water (\$145). Staff is actively pursuing collection activities.

### 5. Cash Activity & Reconciliation to County

The District's accounting system is fully reconciled with the County statement.

### 6. Payroll Disbursement

All payroll disbursements were made to employees and trustees for their monthly stipends. All employees were paid per District salary and wage schedule and longevity policies.

#### 7. Check Detail

This month, the District wrote General Fund checks numbers from 21849 to 21918. Last month's check number ended at 21848. All checks written were to vendors on account, retired employees, or reimbursements to current employees, per District policy. In May 2022, 70 checks written from the General Fund totaled \$ 186,102.54 In addition, the District wrote 1 check from the Capital Fund totaling \$ 4,316.87 (check number 1083).

### 8. Purchase Card Report and Bank Statement

All card purchases for the month were from commercial vendors and met the District purchase card policy. A copy of the purchase card bank statement is attached. Also, descriptions of all purchases from Amazon are included in the attached detailed purchase card transactions report.

As of May 31, 2022	Total May 31, 22	General Fund	Capital Fund
ASSETS			
Current Assets			
Checking/Savings			
1010 · Cash-County Treasury-GF x2706	7,854,000	7,854,000	
1015 · Checking -Union Bank - GF x9757	(41,719)	(41,719)	
1020 · Cash-County Treasury-CPF x2705	830,392		830,392
1025 · Checking -Union Bank - CPF x6913	-		-
1016 · County Funds - FMV	38,952	38,412	540
1030 · Petty Cash	310	310	
1035 · PARS Pension Rate Stabilization	125,133	125,133	
Total Checking/Savings	8,807,068	7,976,136	830,932
Accounts Receivable			
1100 · Accounts Receivable	43,538	43,538	
Total Accounts Receivable	43,538	43,538	-
Other Current Assets			
1220 · VCJPA-Member Contingency Fund	482,798	482,798	
1230 · Pesticide Inventory	155,369	155,369	
Total Other Current Assets	638,167	638,167	-
Total Current Assets	9,488,774	8,657,841	830,932
TOTAL ASSETS	9,488,774	8,657,841	830,932
LIABILITIES & FUND BALANCE			
Liabilities			
Current Liabilities			
Accounts Payable			
2000 · Accounts Payable	89,426	76,714	12,712
Total Accounts Payable	89,426	76.714	12,712
Credit Cards	33, 123		,
1040 · US Bank Purchase Card	3,781	3,781	
Total Credit Cards	3,781	3,781	
Other Current Liabilities	3,731	0,707	
Total Other Current Liabilities	_	_	_
Total Current Liabilities	93,207	80,495	12,712
Total Liabilities	93,207	80,495	12,712
Fund Balance		00,100	12,112
Beginning Fund Balance, 7/1/2021	11,282,647	10,260,379	1,022,269
Due To (From) Funds	-	(7,538,838)	7,538,838
Revenues Over Expenditures	(1,887,080)	5,855,806	(7,742,887)
Ending Fund Balance *	9,395,567	8,577,347	818,220
TOTAL LIABILITIES & FUND BALANCE	9,488,774	8,657,841	830,932
* COMPONENTS OF ENDING FUND BALANCE			
	440,000	440.000	
Nonspendable (Inventory)	143,930	143,930	- 040 000
Assigned (Capital Improvements)	818,220	-	818,220
Public Health Emergency Fund	800,000	800,000	-
Natural Disaster Emergency Fund	650,000 1 134 670	650,000 1 134 670	-
Real Property Acquisiton Fund	1,134,670 5,848,747	1,134,670 5,848,747	-
Unrestricted Fund Balance (Includes Working Capital) Total Fund Balance	5,848,747 9,395,567	5,848,747 <b>8,577,347</b>	818,220
rotar i unu balance	3,333,367	0,311,341	010,220

### Statement of Revenues, Expenditures Budget vs. Actual July 2021 through June 2022

Month of Report:	Annual	YTD	Annual		YTD	YTD		Monthly	Monthly	Monthly	
May, 2022	Budget	Actual	Variance	%	Budget	Variance	%	Budget	Actual	Variance	%
GENERAL FUND:											
Ordinary Revenues/Expenditures											
Revenues											
Total 4000 · PROGRAM REVENUES	2,345,910	2,272,649	(73,261)	96.9%	2,284,091	(11,442)	99.5%	181,943	207,097	25,154	113.8%
Total 4100 · PROPERTY TAX REVENUES	3,049,097	3,060,063	10,966	100.4%	2,996,448	63,615	102.1%	254,657	296,232	41,575	116.3%
Total 4200 · OTHER TAX REVENUES	690,000	854,074	164,074	123.8%	594,446	259,628	143.7%	-	114,260	114,260	0.0%
Total 4300 · OTHER REVENUES	4,085,968	3,902,394	(183,574)	95.5%	3,952,783	(50,389)	98.7%	89	169	80	190.4%
Total 4800 · GRANT REVENUE	44,450	91,298	46,848	205.4%	44,450	46,848	205.4%	-	-	-	
Total Revenues	10,215,425	10,180,478	(34,947)	99.7%	9,872,218	308,260	103.1%	436,689	617,759	181,070	141.5%
Total Nevellues	10,213,423	10,100,470	(34,347)	33.770	3,072,210	300,200	103.170	430,009	017,733	181,070	141.570
Expenditures											
Total 5000 · SALARIES & WAGES	2,861,515	2,295,032	566,483	80.2%	2,559,620	(264,588)	89.7%	222,871	211,758	(11,113)	95.0%
Total 5100 · EMPLOYEE BENEFITS	852,839	808,977	43,862	94.9%	790,102	18,875	102.4%	62,737	60,629	(2,108)	96.6%
Total 5200 · TRAINING - BOARD & STAFF	60,200	46,812	13,388	77.8%	57,933	(11,121)	80.8%	267	-	(267)	0.0%
Total 5300 · ADMINISTRATION	566,678	498,237	68,441	87.9%	539,493	(41,256)	92.4%	26,588	29,572	2,984	111.2%
Total 5400 · INSURANCE	125,282	125,230	53	100.0%	125,282	(53)	100.0%	-	-	-	0.0%
Total 5450 · COMPUTER HARDWARE & SOFTWARE	78,772	55,207	23,565	70.1%	71,906	(16,699)	76.8%	9,391	437	(8,954)	4.7%
Total 5500 · FACILITIES MAINTENANCE	48,175	43,014	5,161	89.3%	44,160	(1,146)	97.4%	4,015	(6,186)	(10,201)	-154.1%
Total 5550 · UTILITIES	91,519	57,703	33,816	63.1%	83,893	(26,190)	68.8%	7,626	6,612	(1,014)	86.7%
Total 5600 · FLEET MAINTENANCE	62,365	43,047	19,318	69.0%	57,168	(14,121)	75.3%	5,197	1,651	(3,546)	31.8%
Total 5700 · OPERATIONS	314,975	224,445	90,530	71.3%	205,698	18,747	109.1%	9,682	30,439	20,757	314.4%
Total 5800 · LABORATORY	77,900	67,863	10,037	87.1%	71,409	(3,546)	95.0%	6,491	9,291	2,800	143.1%
Total 5900 · PUBLIC OUTREACH	79,460	59,106	20,354	74.4%	72,838	(13,732)	81.1%	6,622	3,009	(3,613)	45.4%
Total 6500 · DEBT SERVICE	-	-	-	0.0%	-	-	0.0%	-	-	-	0.0%
Total Expenditures	5,219,680	4,324,671	(895,009)	82.9%	4,679,502	(354,831)	92.4%	361,487	347,212	(14,275)	96.1%
General Fund Net Revenues Over Expenditures	4,995,745	5,855,806	860,061		5,192,716	663,090		75,202	270,547	195,345	
CAPITAL IMPROVEMENT FUND:											
Total 6000 · CAPITAL IMPROVEMENTS REVENUE	_	6,618	(6,618)	0.0%	-	6,618	0.0%	_	_	_	0.0%
Total 6000 · CAPITAL IMPROVEMENTS EXPENDITURES	9,845,795	7,749,505	2,096,290	78.7%	8,864,564	(1,115,059)	87.4%	5,833	25,033	19,200	429.2%
Capital Improvement Fund Net Revenue Over Expenditures	(9,845,795)	(7,742,887)	2,102,908		(8,864,564)	1,121,677	2,0	(5,833)	(25,033)	(19,200)	1_3,_,3
Supress improvement rand net nevertae over Expenditures	(3,043,133)	(7,7,12,007)	2,102,300		(3,00 +,30+)	-1,-2-1,077		(3,033)	(23,033)	(13,200)	

	May 22	Budget	\$ Over Budget	% of Budget
linary Income/Expense	<b>.</b> ,	3	, 2 1 2 2 <b>2 2 2 3 2 .</b>	,
Income				
4000 · PROGRAM REVENUES				
4010 · Service Abatement Revenue -2451	30,901.66	11,405.00	19,496.66	270.95%
4020 · Special Benefit Assessmnt-2031	135,437.33	130,915.00	4,522.33	103.45%
4030 · Special Mosquito Tax - 2439	40,757.83	39,623.00	1,134.83	102.86%
Total 4000 · PROGRAM REVENUES	207,096.82	181,943.00	25,153.82	113.83%
4100 · PROPERTY TAX REVENUES				
4105 · Current - Secured - 1021	269,154.42	238,455.00	30,699.42	112.87%
4110 · Current - Unsecured - 1031	0.00	0.00	0.00	0.0%
4120 · Current -Secured SB813-1041	20,780.69	11,774.00	9,006.69	176.5%
4130 · Prior Y. Unsecured SB813-1042	0.00	175.00	-175.00	0.0%
4140 · State Homeowner Prop-1831	3,593.25	4,253.00	-659.75	84.49%
4160 · Prior Year - 1043, 1045	2,703.61			
Total 4100 · PROPERTY TAX REVENUES	296,231.97	254,657.00	41,574.97	116.33%
4200 · OTHER TAX REVENUES				
4210 · ERAF Rebate-1046	0.00	0.00	0.00	0.0%
4220 · Redevelop Passthrough-1024,2647	114,260.32	0.00	114,260.32	100.0%
Total 4200 · OTHER TAX REVENUES	114,260.32	0.00	114,260.32	100.0%
4300 · OTHER REVENUES				
4310 · Interest Earned (Cnty GF+VCJPA)	0.00	0.00	0.00	0.0%
4311 · Interest Earned (Cnty Cap Fund)	0.00	0.00	0.00	0.0%
4322 · Capital Lease Financing	0.00	0.00	0.00	0.0%
4323 · Sublease	0.00	0.00	0.00	0.0%
4340 · VCJPA / Misc. Income -2658	169.46	89.00	80.46	190.4%
Total 4300 · OTHER REVENUES	169.46	89.00	80.46	190.4%
4800 · GRANT REVENUE				
4810 · Operating Grants	0.00	0.00	0.00	0.0%
Total 4800 · GRANT REVENUE	0.00	0.00	0.00	0.0%
Total Income	617,758.57	436,689.00	181,069.57	141.46%
Expense				
5000 · SALARIES & WAGES				
5010 · Permanent Employees	183,556.39	191,040.00	-7,483.61	96.08%
5015 · Limited Term Employees	14,394.00	14,394.00	0.00	100.0%
5020 · Seasonal Employees	12,208.00	15,420.00	-3,212.00	79.17%
5040 Board Trustees Meeting Stipend	1,600.00	2,017.00	-417.00	79.33%
Total 5000 · SALARIES & WAGES	211,758.39	222,871.00	-11,112.61	95.01%
5100 · EMPLOYEE BENEFITS				
5110 · Retirement - Employer Contribut	22,729.20	26,408.00	-3,678.80	86.07%
5115 · Retirement - Employee Contribut	0.00			
5116 · Alternate Retire-Employee Contr	0.00			
5125 · Actives - Medical Insurance	27,537.03	25,786.00	1,751.03	106.79%
5130 · Actives - HRA Health Reimb Acct	0.00	1,260.00	-1,260.00	0.0%
5135 · Actives - Dental Insurance	2,613.36	2,253.00	360.36	116.0%
	•			0.0%
5140 · Actives - Dental Reimbursement	0.00	300.00	-300.00	0.0 /0
5140 · Actives - Dental Reimbursement 5145 · Actives - Vision Insurance	0.00 484.08	481.00	3.08	100.64%

	May 22	Budget	\$ Over Budget	% of Budget
5165 · Long Term Disability - Standard	1,204.87	1,267.00	-62.13	95.1%
5170 · Actives - Other Benefits	0.00			
5175 · Social Security & Medicare Tax	3,901.95	3,815.00	86.95	102.28%
5180 · CA Unemployment/Disability Tax	1,052.48	1,167.00	-114.52	90.19%
5185 · Actives - Deferred Compensation	0.00			
Total 5100 · EMPLOYEE BENEFITS	60,629.03	62,737.00	-2,107.97	96.64%
5200 · TRAINING - BOARD & STAFF				
5205 · Coastal Regional Continuing Ed.	0.00	0.00	0.00	0.0%
5210 · Conferences / Workshops Board	0.00	0.00	0.00	0.0%
5215 · Conferences / Workshops Staff	0.00	0.00	0.00	0.0%
5220 · Staff Training	0.00	267.00	-267.00	0.0%
Total 5200 · TRAINING - BOARD & STAFF	0.00	267.00	-267.00	0.0%
5300 · ADMINISTRATION				
5305 · Board Meeting Expenses	0.00	292.00	-292.00	0.0%
5310 · Background / drug screening	350.89	85.00	265.89	412.81%
5315 · County Accounting Service Chgs	0.00	0.00	0.00	0.0%
5325 · HR & Finance Consultant	578.00	2,111.00	-1,533.00	27.38%
5330 · Memberships & Subscriptions	6,755.00	2,579.00	4,176.00	261.92%
5335 · Office Expense	164.54	1,555.00	-1,390.46	10.58%
5340 · Janitorial/Household Expense	2,479.69	1,994.00	485.69	124.36%
5345 · Prof. Services - Engineer Rpt	0.00	0.00	0.00	0.0%
5350 · Legal Services	6,402.00	6,250.00	152.00	102.43%
5360 · Permits	0.00	610.00	-610.00	0.0%
5375 · Audit	0.00	0.00	0.00	0.0%
5380 · Copier and postage	455.84	475.00	-19.16	95.97%
5385 · Security and fire alarm	444.87	775.00	-330.13	57.4%
5390 · Payroll Service	583.80	761.00	-177.20	76.72%
5395 · Bank Fees (County General Fund)	91.01	94.00	-2.99	96.82%
5396 · Bank Fees (County Capital Fund)	36.17	44.00	-7.83	82.21%
5399 · Facility Lease	11,266.19	8,963.00	2,303.19	125.7%
Total 5300 · ADMINISTRATION	29,608.00	26,588.00	3,020.00	111.36%
5400 · INSURANCE				
5410 · Liability Insurance - VCJPA	0.00	0.00	0.00	0.0%
Total 5400 · INSURANCE	0.00	0.00	0.00	0.0%
5450 · COMPUTER HARDWARE & SOFTWARE				
5455 · IT Consulting - Compu-Data	0.00	0.00	0.00	0.0%
5460 · Computer Hardware	0.00	6,675.00	-6,675.00	0.0%
5465 · Computer Software	28.75	924.00	-895.25	3.11%
5470 · Database & Mapping - License	0.00	1,413.00	-1,413.00	0.0%
5475 · Website Hosting / Microsoft	408.63	379.00	29.63	107.82%
Total 5450 · COMPUTER HARDWARE & SOFTWARE	437.38	9,391.00	-8,953.62	4.66%
5500 · FACILITIES MAINTENANCE				
5505 · Facility - Repairs & Maint	-6,186.41	4,015.00	-10,201.41	-154.08%
Total 5500 · FACILITIES MAINTENANCE	-6,186.41	4,015.00	-10,201.41	-154.08%
5550 · UTILITIES				
5560 · Gas & Electricity - PG&E	1,002.66	2,376.00	-1,373.34	42.2%
5565 · Water	0.00	844.00	-844.00	0.0%

Net Income

	May 22	Budget	\$ Over Budget	% of Budget
5570 · Phone - VOIP - Fusion/MegaPath	500.03	530.00	-29.97	94.35%
5575 · Phone - Land Line-AT&T/Comcast	338.61	1,233.00	-894.39	27.46%
5580 · Phone - Mobile Devices-Verizon	4,770.83	2,643.00	2,127.83	180.51%
Total 5550 · UTILITIES	6,612.13	7,626.00	-1,013.87	86.71%
5600 · FLEET MAINTENANCE				
5610 · Garage Tools	480.51	711.00	-230.49	67.58%
5615 · Garage Repairs Outside	0.00	622.00	-622.00	0.0%
5620 · Auto, Hotsy, Plug, Boat, Traile	1,115.75	1,910.00	-794.25	58.42%
5630 · Ops Equipment & Repairs	54.69	1,066.00	-1,011.31	5.13%
5635 · Vehicle Accident Insur Claims	0.00	888.00	-888.00	0.0%
Total 5600 · FLEET MAINTENANCE	1,650.95	5,197.00	-3,546.05	31.77%
5700 · OPERATIONS				
5705 · Pesticides	21,999.36	2,423.00	19,576.36	907.94%
5715 · Helicopter	0.00	0.00	0.00	0.0%
5720 · Safety Equipment	359.67	609.00	-249.33	59.06%
5725 · Apparel - Uniforms & Boots	1,150.23	1,288.00	-137.77	89.3%
5730 · Mosquito Fish	70.81	178.00	-107.19	39.78%
5735 · Fuel	6,858.58	5,184.00	1,674.58	132.3%
Total 5700 · OPERATIONS	30,438.65	9,682.00	20,756.65	314.38%
5800 · LABORATORY				
5805 · Disease Surveillance	3,411.57	1,000.00	2,411.57	341.16%
5810 · Sentinel Chicken Flocks/Supply	0.00	250.00	-250.00	0.0%
5815 · Mosquito Blood	316.00	317.00	-1.00	99.69%
5820 · Dry Ice	1,278.73	708.00	570.73	180.61%
5825 · Lab Supplies	516.57	708.00	-191.43	72.96%
5830 · Lab Biowaste Disposal	51.45	208.00	-156.55	24.74%
5835 · Lab Equip. Repair	281.74	167.00	114.74	168.71%
5840 · Lab Equip. Maintenance	450.00	300.00	150.00	150.0%
5845 · Lab PCR Supplies	2,984.94	2,250.00	734.94	132.66%
5850 · Lab PCR Maintenance	0.00	583.00	-583.00	0.0%
Total 5800 · LABORATORY	9,291.00	6,491.00	2,800.00	143.14%
5900 · PUBLIC OUTREACH				
5910 · Media and Network	3,008.70	5,791.00	-2,782.30	51.96%
5920 · Promotion & Printing	0.00	831.00	-831.00	0.0%
Total 5900 · PUBLIC OUTREACH	3,008.70	6,622.00	-3,613.30	45.44%
6000 · CAPITAL IMPROVEMENTS				
6010 · Building Improvements	9,793.00	0.00	9,793.00	100.0%
6020 · Equipment - Operations & Admin	10,886.75	0.00	10,886.75	100.0%
6030 · Vehicle Leases	4,316.87	5,833.00	-1,516.13	74.01%
Total 6000 · CAPITAL IMPROVEMENTS	24,996.62	5,833.00	19,163.62	428.54%
Total Expense	372,244.44	367,320.00	4,924.44	101.34%
Net Ordinary Income	245,514.13	69,369.00	176,145.13	353.93%
Income	245,514.13	69,369.00	176,145.13	353.93%

	Jul '21 - May 22	Budget	\$ Over Budget	% of Budget
rdinary Income/Expense				
Income				
4000 · PROGRAM REVENUES				
4010 · Service Abatement Revenue -2451	192,093.70	216,969.00	-24,875.30	88.54%
4020 · Special Benefit Assessmnt-2031	1,600,958.19	1,589,969.00	10,989.19	100.69%
4030 · Special Mosquito Tax - 2439	479,596.71	477,153.00	2,443.71	100.51%
Total 4000 · PROGRAM REVENUES	2,272,648.60	2,284,091.00	-11,442.40	99.5%
4100 · PROPERTY TAX REVENUES				
4105 · Current - Secured - 1021	2,866,905.79	2,807,714.00	59,191.79	102.11%
4110 · Current - Unsecured - 1031	102,172.33	126,709.00	-24,536.67	80.64%
4115 · Prior Year - Unsecured - 1033	-527.30			
4120 · Current -Secured SB813-1041	80,081.96	51,271.00	28,810.96	156.19%
4130 · Prior Y. Unsecured SB813-1042	0.00	425.00	-425.00	0.0%
4140 · State Homeowner Prop-1831	8,726.47	10,329.00	-1,602.53	84.49%
4160 · Prior Year - 1043, 1045	2,703.61			
Total 4100 · PROPERTY TAX REVENUES	3,060,062.86	2,996,448.00	63,614.86	102.12%
4200 · OTHER TAX REVENUES				
4210 · ERAF Rebate-1046	616,578.17	465,000.00	151,578.17	132.6%
4220 · Redevelop Passthrough-1024,2647	237,495.85	129,446.00	108,049.85	183.47%
Total 4200 · OTHER TAX REVENUES	854,074.02	594,446.00	259,628.02	143.68%
4300 · OTHER REVENUES	,	,	•	
4310 · Interest Earned (Cnty GF+VCJPA)	19,041.82	96,348.00	-77,306.18	19.76%
4311 · Interest Earned (Cnty Cap Fund)	6,617.90	9,000.00	-2,382.10	73.53%
4322 · Capital Lease Financing	3,825,000.00	3,800,000.00	25,000.00	100.66%
4323 · Sublease	0.00	0.00	0.00	0.0%
4340 · VCJPA / Misc. Income -2658	58,352.28	47,435.00	10,917.28	123.02%
Total 4300 · OTHER REVENUES	3,909,012.00	3,952,783.00	-43,771.00	98.89%
4800 · GRANT REVENUE	04 200 00	44.450.00	40.040.00	205.40/
4810 · Operating Grants	91,298.00	44,450.00	46,848.00	205.4%
Total 4800 · GRANT REVENUE	91,298.00	44,450.00	46,848.00	205.4%
Total Income	10,187,095.48	9,872,218.00	314,877.48	103.19%
Expense				
5000 · SALARIES & WAGES				
5010 · Permanent Employees	2,007,154.03	2,223,188.00	-216,033.97	90.28%
5015 · Limited Term Employees	166,970.40	166,970.00	0.40	100.0%
5020 · Seasonal Employees	103,889.05	147,275.00	-43,385.95	70.54%
5040 · Board Trustees Meeting Stipend	14,900.00	22,187.00	-7,287.00	67.16%
5050 · Vacation Accrual	2,118.60			
Total 5000 · SALARIES & WAGES	2,295,032.08	2,559,620.00	-264,587.92	89.66%
5100 · EMPLOYEE BENEFITS				
5110 · Retirement - Employer Contribut	258,792.95	290,488.00	-31,695.05	89.09%
5115 · Retirement - Employee Contribut	0.00			
5116 · Alternate Retire-Employee Contr	0.00			
5125 · Actives - Medical Insurance	276,078.32	283,646.00	-7,567.68	97.33%
5130 · Actives - HRA Health Reimb Acct	13,232.00	13,860.00	-628.00	95.47%
5135 · Actives - Dental Insurance	29,163.42	24,783.00	4,380.42	117.68%
5140 · Actives - Dental Reimbursement	864.00	3,300.00	-2,436.00	26.18%
5145 · Actives - Vision Insurance	5,165.67	5,290.00	-124.33	97.65%
JITO ACUVES - VISION MISUI MICE	J, 100.0 <i>1</i>	5,290.00	-124.33	31.00%

	Jul '21 - May 22	Budget	\$ Over Budget	% of Budget
5155 · Retirees - HRA & Prescrip Reimb	4,435.78	0.00	4,435.78	100.0%
5160 · Retirees - HRA & Medical Reimb	32,710.72		,	
5165 · Long Term Disability - Standard	13,140.47	13,933.00	-792.53	94.31%
5170 · Actives - Other Benefits	0.00			
5175 · Social Security & Medicare Tax	41,713.89	41,969.00	-255.11	99.39%
5180 · CA Unemployment/Disability Tax	13,282.55	12,833.00	449.55	103.5%
5182 · Workers Compensation	120,397.00	100,000.00	20,397.00	120.4%
5185 · Actives - Deferred Compensation	0.00			
Total 5100 · EMPLOYEE BENEFITS	808,976.77	790,102.00	18,874.77	102.39%
5200 · TRAINING - BOARD & STAFF				
5205 · Coastal Regional Continuing Ed.	6,062.00	2,000.00	4,062.00	303.1%
5210 · Conferences / Workshops Board	13,824.31	10,000.00	3,824.31	138.24%
5215 · Conferences / Workshops Staff	21,598.24	43,000.00	-21,401.76	50.23%
5220 · Staff Training	5,327.00	2,933.00	2,394.00	181.62%
Total 5200 · TRAINING - BOARD & STAFF	46,811.55	57,933.00	-11,121.45	80.8%
5300 · ADMINISTRATION				
5305 · Board Meeting Expenses	2,052.99	3,208.00	-1,155.01	64.0%
5310 · Background / drug screening	1,444.76	940.00	504.76	153.7%
5315 · County Accounting Service Chgs	143,676.66	143,171.00	505.66	100.35%
5325 · HR & Finance Consultant	21,574.29	23,224.00	-1,649.71	92.9%
5330 · Memberships & Subscriptions	33,501.43	28,372.00	5,129.43	118.08%
5335 · Office Expense	9,355.61	17,101.00	-7,745.39	54.71%
5340 · Janitorial/Household Expense	22,604.03	21,933.00	671.03	103.06%
5345 · Prof. Services - Engineer Rpt	31,707.39	71,256.00	-39,548.61	44.5%
5350 · Legal Services	51,307.00	68,750.00	-17,443.00	74.63%
5355 · Property Tax Stormwater Assess	5,981.41	3,395.00	2,586.41	176.18%
5360 · Permits	8,017.00	6,705.00	1,312.00	119.57%
5370 · MVCAC Research	0.00	0.00	0.00	0.0%
5375 · Audit	29,025.00	29,213.00	-188.00	99.36%
5380 · Copier and postage	5,463.21	5,227.00	236.21	104.52%
5385 · Security and fire alarm	14,253.82	8,521.00	5,732.82	167.28%
5390 · Payroll Service	7,372.40	8,373.00	-1,000.60	88.05%
5395 · Bank Fees (County General Fund)	999.58	1,031.00	-31.42	96.95%
5396 · Bank Fees (County Capital Fund)	409.03	485.00	-75.97	84.34%
5399 · Facility Lease	109,900.71	98,588.00	11,312.71	111.48%
Total 5300 · ADMINISTRATION	498,646.32	539,493.00	-40,846.68	92.43%
5400 · INSURANCE				
5410 · Liability Insurance - VCJPA	91,973.00	86,967.00	5,006.00	105.76%
5415 · Auto Physical Damage	2,333.00	2,313.00	20.00	100.87%
5420 · Group Property Program	11,233.00	15,266.00	-4,033.00	73.58%
5425 · VCJPA - General Fund Allocation	5,307.00	7,662.00	-2,355.00	69.26%
5430 · Group Fidelity	6,331.00	6,831.00	-500.00	92.68%
5435 · Non-owned Aircraft	5,781.00	5,219.00	562.00	110.77%
5436 · Cyber Liability	2,271.50	1,024.00	1,247.50	221.83%
Total 5400 · INSURANCE	125,229.50	125,282.00	-52.50	99.96%
5450 · COMPUTER HARDWARE & SOFTWARE	2 222 22	40.000.00	5 710 10	54.000/
5455 · IT Consulting - Compu-Data	6,883.90	12,600.00	-5,716.10	54.63%
5460 · Computer Hardware	21,622.83	20,027.00	1,595.83	107.97%

	Jul '21 - May 22	Budget	\$ Over Budget	% of Budget
5465 · Computer Software	11,897.09	10,806.00	1,091.09	110.1%
5470 · Database & Mapping - License	6,090.00	20,220.00	-14,130.00	30.12%
5475 · Website Hosting / Microsoft	8,712.82	8,253.00	459.82	105.57%
Total 5450 · COMPUTER HARDWARE & SOFTWARE	55,206.64	71,906.00	-16,699.36	76.78%
5500 · FACILITIES MAINTENANCE				
5505 · Facility - Repairs & Maint	43,013.72	44,160.00	-1,146.28	97.4%
Total 5500 · FACILITIES MAINTENANCE	43,013.72	44,160.00	-1,146.28	97.4%
5550 · UTILITIES				
5560 · Gas & Electricity - PG&E	20,501.33	26,139.00	-5,637.67	78.43%
5565 · Water	4,711.24	9,285.00	-4,573.76	50.74%
5570 · Phone - VOIP - Fusion/MegaPath	5,557.32	5,835.00	-277.68	95.24%
5575 · Phone - Land Line-AT&T/Comcast	4,646.62	13,567.00	-8,920.38	34.25%
5580 · Phone - Mobile Devices-Verizon	22,286.62	29,067.00	-6,780.38	76.67%
Total 5550 · UTILITIES	57,703.13	83,893.00	-26,189.87	68.78%
5600 · FLEET MAINTENANCE				
5610 · Garage Tools	7,757.12	7,817.00	-59.88	99.23%
5615 · Garage Repairs Outside	8,864.11	6,840.00	2,024.11	129.59%
5620 · Auto, Hotsy, Plug, Boat, Traile	15,007.08	21,011.00	-6,003.92	71.43%
5630 · Ops Equipment & Repairs	10,020.08	11,727.00	-1,706.92	85.45%
5635 · Vehicle Accident Insur Claims	1,398.33	9,773.00	-8,374.67	14.31%
Total 5600 · FLEET MAINTENANCE	43,046.72	57,168.00	-14,121.28	75.3%
5700 · OPERATIONS				
5705 · Pesticides	119,053.01	91,854.00	27,199.01	129.61%
5715 · Helicopter	29,716.50	34,006.00	-4,289.50	87.39%
5720 · Safety Equipment	4,359.51	6,694.00	-2,334.49	65.13%
5725 · Apparel - Uniforms & Boots	11,546.81	14,170.00	-2,623.19	81.49%
5730 · Mosquito Fish	2,597.37	1,954.00	643.37	132.93%
5735 · Fuel	57,172.12	57,020.00	152.12	100.27%
Total 5700 · OPERATIONS	224,445.32	205,698.00	18,747.32	109.11%
5800 · LABORATORY				
5805 · Disease Surveillance	7,018.58	11,000.00	-3,981.42	63.81%
5810 · Sentinel Chicken Flocks/Supply	2,985.26	2,750.00	235.26	108.56%
5815 · Mosquito Blood	3,380.10	3,483.00	-102.90	97.05%
5820 · Dry Ice	8,510.75	7,792.00	718.75	109.22%
5825 · Lab Supplies	5,280.08	7,792.00	-2,511.92	67.76%
5830 · Lab Biowaste Disposal	604.90	2,292.00	-1,687.10	26.39%
5835 · Lab Equip. Repair	1,571.69	1,833.00	-261.31	85.74%
5840 · Lab Equip. Maintenance	2,615.35	3,300.00	-684.65	79.25%
5845 · Lab PCR Supplies	26,092.04	24,750.00	1,342.04	105.42%
5850 · Lab PCR Maintenance	9,804.00	6,417.00	3,387.00	152.78%
Total 5800 · LABORATORY	67,862.75	71,409.00	-3,546.25	95.03%
5900 · PUBLIC OUTREACH				
5910 · Media and Network	51,457.34	63,697.00	-12,239.66	80.79%
5920 · Promotion & Printing	7,648.52	9,141.00	-1,492.48	83.67%
Total 5900 · PUBLIC OUTREACH	59,105.86	72,838.00	-13,732.14	81.15%
6000 · CAPITAL IMPROVEMENTS		•		
6005 · Real Estate Acquisition	7,543,113.25	7,800,000.00	-256,886.75	96.71%
6010 · Building Improvements	78,510.50	940,602.00	-862,091.50	8.35%

	Jul '21 - May 22	Budget	\$ Over Budget	% of Budget
6020 · Equipment - Operations & Admin	86,252.36	34,795.00	51,457.36	247.89%
6025 · Software	0.00	25,000.00	-25,000.00	0.0%
6030 · Vehicle Leases	41,219.37	64,167.00	-22,947.63	64.24%
Total 6000 · CAPITAL IMPROVEMENTS	7,749,095.48	8,864,564.00	-1,115,468.52	87.42%
Total Expense	12,074,175.84	13,544,066.00	-1,469,890.16	89.15%
Net Ordinary Income	-1,887,080.36	-3,671,848.00	1,784,767.64	51.39%
Net Income	-1,887,080.36	-3,671,848.00	1,784,767.64	51.39%

## San Mateo County Mosquito & Vector Control District Profit & Loss Budget Performance

	Annual Budget	Jul 1, '21 - Jun 24, '22 Actual	Variance
dinary Income/Expense			
Income			
4000 · PROGRAM REVENUES			
4010 · Service Abatement Revenue -2451	237,258.00	192,093.70	45,164.3
4020 · Special Benefit Assessmnt-2031	1,622,508.00	1,600,958.19	21,549.8
4030 · Special Mosquito Tax - 2439	486,144.00	479,596.71	6,547.2
Total 4000 · PROGRAM REVENUES	2,345,910.00	2,272,648.60	73,261.4
4100 · PROPERTY TAX REVENUES			
4105 · Current - Secured - 1021	2,852,314.00	2,866,905.79	(14,591.
4110 · Current - Unsecured - 1031	126,709.00	102,172.33	24,536.6
4115 · Prior Year - Unsecured - 1033	-	(527.30)	527.3
4120 · Current -Secured SB813-1041	57,422.00	80,081.96	(22,659.9
4130 · Prior Y. Unsecured SB813-1042	500.00	-	500.0
4140 · State Homeowner Prop-1831	12,152.00	8,726.47	3,425.
4160 · Prior Year - 1043, 1045	-	2,703.61	(2,703.6
Total 4100 · PROPERTY TAX REVENUES	3,049,097.00	3,060,062.86	(10,965.
4200 · OTHER TAX REVENUES			
4210 · ERAF Rebate-1046	465,000.00	616,578.17	(151,578.
4220 · Redevelop Passthrough-1024,2647	225,000.00	237,495.85	(12,495.
Total 4200 · OTHER TAX REVENUES	690,000.00	854,074.02	(164,074.
4300 · OTHER REVENUES			
4310 · Interest Earned (Cnty GF+VCJPA)	140,000.00	19,041.82	120,958.
4311 · Interest Earned (Cnty Cap Fund)	12,000.00	6,617.90	5,382.
4322 · Capital Lease Financing	3,800,000.00	3,825,000.00	(25,000.
4323 · Sublease	85,832.00	-	85,832.
4340 · VCJPA / Misc. Income -2658	48,136.00	59,092.64	(10,956.
Total 4300 · OTHER REVENUES	4,085,968.00	3,909,752.36	176,215.
4800 · GRANT REVENUE			
4810 · Operating Grants	44,450.00	91,298.00	(46,848.
Total 4800 · GRANT REVENUE	44,450.00	91,298.00	(46,848.
Total Income	10,215,425.00	10,187,835.84	27,589.
Expense	10,210,720.00	10, 107,000.04	21,000.
Payroll Expenses			
5000 · SALARIES & WAGES			
5010 · Permanent Employees	2,483,549.00	2,188,581.62	294,967.
5015 · Limited Term Employees	187,122.00	181,364.40	5,757.
5020 · Seasonal Employees	166,644.00	125,164.05	41,479.
5040 · Board Trustees Meeting Stipend	24,200.00	16,200.00	8,000.
5050 · Vacation Payouts		2,118.60	(2,118.
Total 5000 · SALARIES & WAGES	2,861,515.00	2,513,428.67	348,086.3
5100 · EMPLOYEE BENEFITS	_,001,010.00	=,010,120.01	2.0,000.0

## San Mateo County Mosquito & Vector Control District Profit & Loss Budget Performance

	Annual Budget	Jul 1, '21 - Jun 24, '22 Actual	Variance
5110 · Retirement - Employer Contribut	316,901.00	281,307.99	35,593.01
5115 · Retirement - Employee Contribut	-	-	-
5116 · Alternate Retire-Employee Contr	-	-	-
5120 · Retirement-Retiree Health	-	-	-
5125 · Actives - Medical Insurance	309,429.00	303,025.19	6,403.81
5130 · Actives - HRA Health Reimb Acct	15,120.00	25,832.00	(10,712.00)
5135 · Actives - Dental Insurance	27,034.00	31,672.22	(4,638.22)
5140 · Actives - Dental Reimbursement	3,600.00	864.00	2,736.00
5145 · Actives - Vision Insurance	5,771.00	5,165.67	605.33
5155 · Retirees - HRA & Prescrip Reimb	-	4,435.78	(4,435.78)
5160 · Retirees - HRA & Medical Reimb	-	44,473.98	(44,473.98)
5165 · Long Term Disability - Standard	15,200.00	13,140.47	2,059.53
5170 · Actives - Other Benefits	-	-	-
5175 · Social Security & Medicare Tax	45,784.00	46,255.66	(471.66)
5180 · CA Unemployment/Disability Tax	14,000.00	14,544.43	(544.43)
5182 · Workers Compensation	100,000.00	120,397.00	(20,397.00)
5185 · Actives - Deferred Compensation	-	-	-
Total 5100 · EMPLOYEE BENEFITS	852,839.00	891,114.39	(38,275.39)
5200 · TRAINING - BOARD & STAFF			
5205 · Coastal Regional Continuing Ed.	4,000.00	6,062.00	(2,062.00)
5210 · Conferences / Workshops Board	10,000.00	13,824.31	(3,824.31)
5215 · Conferences / Workshops Staff	43,000.00	21,890.24	21,109.76
5220 · Staff Training	3,200.00	5,327.00	(2,127.00)
Total 5200 · TRAINING - BOARD & STAFF	60,200.00	47,103.55	13,096.45
5300 · ADMINISTRATION	'		
5305 · Board Meeting Expenses	3,500.00	3,952.99	(452.99)
5310 · Background / drug screening	1,025.00	1,566.76	(541.76)
5315 · County Accounting Service Chgs	143,171.00	143,676.66	(505.66)
5325 · HR & Finance Consultant	25,335.00	21,880.29	3,454.71
5330 · Memberships & Subscriptions	30,951.00	33,501.43	(2,550.43)
5335 · Office Expense	18,656.00	10,538.61	8,117.39
5340 · Janitorial/Household Expense	23,927.00	22,674.56	1,252.44
5345 · Prof. Services - Engineer Rpt	71,853.00	31,707.39	40,145.61
5350 · Legal Services	75,000.00	51,307.00	23,693.00
5355 · Property Tax Stormwater Assess	3,395.00	5,981.41	(2,586.41)
5360 · Permits	7,315.00	8,017.00	(702.00)
5375 · Audit	29,213.00	38,974.50	(9,761.50)
5380 · Copier and postage	5,702.00	5,918.69	(216.69)
5385 · Security and fire alarm	9,296.00	11,528.82	(2,232.82)
5390 · Payroll Service	9,134.00	8,030.70	1,103.30
5395 · Bank Fees (County General Fund)	1,125.00	999.58	125.42
5396 · Bank Fees (County Capital Fund)	529.00	409.03	119.97
5399 · Facility Lease	107,551.00	121,131.59	(13,580.59)

## San Mateo County Mosquito & Vector Control District Profit & Loss Budget Performance

	Annual Budget	Jul 1, '21 - Jun 24, '22 Actual	Variance
Total 5300 · ADMINISTRATION	566,678.00	521,797.01	44,880.99
5400 · INSURANCE			
5410 · Liability Insurance - VCJPA	86,967.00	91,973.00	(5,006.00)
5415 · Auto Physical Damage	2,313.00	2,333.00	(20.00)
5420 · Group Property Program	15,266.00	11,233.00	4,033.00
5425 · VCJPA - General Fund Allocation	7,662.00	5,307.00	2,355.00
5430 · Group Fidelity	6,831.00	6,331.00	500.00
5435 · Non-owned Aircraft	5,219.00	5,781.00	(562.00)
5436 · Cyber Liability	1,024.00	2,271.50	(1,247.50)
5445 · Business Travel Accident Ins	-	-	-
Total 5400 · INSURANCE	125,282.00	125,229.50	52.50
5450 · COMPUTER HARDWARE & SOFTWARE	•		
5455 · IT Consulting - Compu-Data	16,800.00	7,163.90	9,636.10
5460 · Computer Hardware	20,027.00	21,622.83	(1,595.83)
5465 · Computer Software	11,686.00	11,897.09	(211.09)
5470 · Database & Mapping - License	21,630.00	6,090.00	15,540.00
5475 · Website Hosting / Microsoft	8,629.00	9,082.82	(453.82)
Total 5450 · COMPUTER HARDWARE & SOFTWARE	78,772.00	55,856.64	22,915.36
5500 · FACILITIES MAINTENANCE			
5505 · Facility - Repairs & Maint	48,175.00	47,482.38	692.62
Total 5500 · FACILITIES MAINTENANCE	48,175.00	47,482.38	692.62
5550 · UTILITIES			
5560 · Gas & Electricity - PG&E	28,515.00	20,501.33	8,013.67
5565 · Water	10,129.00	4,711.24	5,417.76
5570 · Phone - VOIP - Fusion/MegaPath	6,365.00	6,057.37	307.63
5575 · Phone - Land Line-AT&T/Comcast	14,800.00	4,985.23	9,814.77
5580 · Phone - Mobile Devices-Verizon	31,710.00	22,286.62	9,423.38
Total 5550 · UTILITIES	91,519.00	58,541.79	32,977.21
5600 · FLEET MAINTENANCE			
5610 · Garage Tools	8,528.00	7,757.12	770.88
5615 · Garage Repairs Outside	7,462.00	8,864.11	(1,402.11)
5620 · Auto, Hotsy, Plug, Boat, Traile	22,921.00	16,278.14	6,642.86
5630 · Ops Equipment & Repairs	12,793.00	10,115.43	2,677.57
5635 · Vehicle Accident Insur Claims	10,661.00	1,398.33	9,262.67
Total 5600 · FLEET MAINTENANCE	62,365.00	44,413.13	17,951.87
5700 · OPERATIONS			
5705 · Pesticides	191,889.00	134,915.81	56,973.19
5715 · Helicopter	35,989.00	29,716.50	6,272.50
5720 · Safety Equipment	7,303.00	4,549.47	2,753.53
5725 · Apparel - Uniforms & Boots	15,458.00	11,816.96	3,641.04
5730 · Mosquito Fish	2,132.00	2,619.31	(487.31)
5735 · Fuel	62,204.00	61,921.05	282.95

## San Mateo County Mosquito & Vector Control District Profit & Loss Budget Performance

	Annual Budget	Jul 1, '21 - Jun 24, '22 Actual	Variance
Total 5700 · OPERATIONS	314,975.00	245,539.10	69,435.90
5800 · LABORATORY			
5805 · Disease Surveillance	12,000.00	7,068.54	4,931.46
5810 · Sentinel Chicken Flocks/Supply	3,000.00	2,985.26	14.74
5815 · Mosquito Blood	3,800.00	3,696.10	103.90
5820 · Dry Ice	8,500.00	9,037.78	(537.78)
5825 · Lab Supplies	8,500.00	6,697.61	1,802.39
5830 · Lab Biowaste Disposal	2,500.00	604.90	1,895.10
5835 · Lab Equip. Repair	2,000.00	1,571.69	428.31
5840 · Lab Equip. Maintenance	3,600.00	2,615.35	984.65
5845 · Lab PCR Supplies	27,000.00	26,092.04	907.96
5850 · Lab PCR Maintenance	7,000.00	9,804.00	(2,804.00)
Total 5800 · LABORATORY	77,900.00	70,173.27	7,726.73
5900 · PUBLIC OUTREACH			
5910 · Media and Network	69,488.00	61,473.34	8,014.66
5920 · Promotion & Printing	9,972.00	9,267.52	704.48
Total 5900 · PUBLIC OUTREACH	79,460.00	70,740.86	8,719.14
6000 · CAPITAL IMPROVEMENTS	_		
6005 · Real Estate Acquisition	7,800,000.00	7,543,113.25	256,886.75
6010 · Building Improvements	1,881,205.00	83,060.50	1,798,144.50
6020 · Equipment - Operations & Admin	69,590.00	86,252.36	(16,662.36)
6025 · Software	25,000.00	-	25,000.00
6030 · Vehicle Leases	70,000.00	79,130.45	(9,130.45)
6035 · Vehicle Purchases		-	-
Total 6000 · CAPITAL IMPROVEMENTS	9,845,795.00	7,791,556.56	2,054,238.44
6500 · DEBT SERVICE	•		
6510 · Principal Payments	-	-	-
6520 · Interest Payments	-	-	-
Total 6500 · DEBT SERVICE	-	-	-
Total Expense	15,065,475.00	12,482,976.85	2,582,498.15
Net Ordinary Income	(4,850,050.00)	(2,295,141.01)	(2,554,908.99)

### San Mateo County Mosquito & Vector Control District A/R Aging Summary As of May 31, 2022

05/31/2022

	Current	1 - 30	31 - 60	61 - 90	> 90	TOTAL
City of Foster City	5,622.90	0.00	127.88	0.00	0.00	5,750.78
City of Pacifica Public Works Wastewater	0.00	0.00	70.51	0.00	0.00	70.51
City of Redwood City, Public Works	4,445.50	0.00	2,139.55	0.00	0.00	6,585.05
City of San Francisco, Parks	0.00	0.00	7,245.80	707.81	0.00	7,953.61
City of San Francisco, Public Utilities	403.86	0.00	0.00	0.00	0.00	403.86
City of San Mateo, Public Works	18,659.00	0.00	0.00	0.00	0.00	18,659.00
City of San Mateo, Wastewater Treatment	144.42	0.00	0.00	0.00	0.00	144.42
City of South San Francisco Water Quality	191.00	0.00	95.50	0.00	0.00	286.50
San Francisco Int'l Airport	1,065.09	0.00	763.40	0.00	1,020.29	2,848.78
Sewer Authority Mid-Coastside	70.51	0.00	0.00	0.00	0.00	70.51
Silicon Valley Clean Water	299.38	0.00	321.21	0.00	144.42	765.01
TOTAL	30,901.66	0.00	10,763.85	707.81	1,164.71	43,538.03

### **San Mateo County Mosquito & Vector Control District** A/R Aging Summary As of June 24, 2022

06/24/2022

	Current	1 - 30	31 - 60	61 - 90	> 90	TOTAL
City of Pacifica Public Works Wastewater	0.00	0.00	70.51	0.00	0.00	70.51
City of Redwood City, Public Works	0.00	4,445.50	2,139.55	0.00	0.00	6,585.05
City of San Francisco, Parks	0.00	0.00	7,245.80	707.81	0.00	7,953.61
City of San Francisco, Public Utilities	0.00	403.86	0.00	0.00	0.00	403.86
City of San Mateo, Wastewater Treatment	0.00	144.42	0.00	0.00	0.00	144.42
San Francisco Int'l Airport	0.00	1,065.09	763.40	0.00	1,020.29	2,848.78
Sewer Authority Mid-Coastside	0.00	70.51	0.00	0.00	0.00	70.51
Silicon Valley Clean Water	0.00	299.38	0.00	0.00	144.42	443.80
TOTAL	0.00	6,428.76	10,219.26	707.81	1,164.71	18,520.54

### GF-May 2022

# San Mateo County Mosquito and Vector Control District Cash Activity & Reconciliation to County Statement General Fund

May 31, 2022

Beginning Cash per District as of Apr 30, 2022 7,581,331

Reductions

Payroll Related (ADP) (182,173) Checks Written (186,103) Bank Fee (91)

Total Reductions (368,367)

**Additions** 

Transfer-In from Capital Fund
7,968
Abatement Services
3,765
Property Tax Revenue
296,232
ERAF Rebate
RDA/RPTTF
114,260
Special Benefit Assessment
35,437
Special Mosquito Tax
40,758
Misc Deposits
897

Total Additions 599,318

Ending Cash per District as of May 31, 2022 7,812,282

Cash per County General Fund Statement 7,812,282

Difference -

COUNTY OF SAN MATEO Verbose [D E T A I L E D T R I A L B A L A N C E] 05/01/2022-05/31/2022 Page 2 FRI, JUN 10, 2022, 12:56 PM --req: VALENCIR--leg: GL JL--loc: CONTROL---job:15458369 J1751---prog: GL501 <1.86>--report id: GLTBAL01

SORT ORDER: SUB ACCT within SUB UNIT

SELECT ORG SUB UNIT: 02705-02706

Lg SUB UNIT Title Di	rector St T	r FDGP	FUND	SUB FUND	DEPT	DIVISION	SECTION	PROGRAM	BUDGET
== ====================================		= =======	======	=======	======	=======	=======	=======	=======
GL 02706 County Mosquito Abatemen Co	ontroller A	07	02706	02706	00140	00000	00000	00000	00000
SUB ACCT Date Primar	ry Ref. Transaction	Description		Debit		Credi	Lt	Baland	ce
=======================================		========	=======================================		======		=======================================		=====
0111 Claim on Cash	Prior to 05/	01/22		15,332,	475.05	7,751,	144.47	7,581,	330.58
05/12/22 HOE512	22 AutoID: ITX5	12A2 Job: 1	5379 JE	3,	593.25		0.00	7,584,	923.83
05/18/22 SPR518	AutoID: ITX5	18B2 Job: 1	5405 JE	2,	547.48		0.00	7,587,	471.31
05/18/22 JE5191	.10 AutoID: JQB5	18A2 Job: 1	5414 JE		0.00		91.01	7,587,	380.30
05/21/22 RJ15CF	TT2 Daily Cash F.	loat Tsfr-0	p Fd JE	4,	662.27		0.00	7,592,	042.57
05/23/22 SPP523	AutoID: ITX5	23A2 Job: 1	5405 JE		156.13		0.00	7,592,	198.70
05/24/22 JE5194	AutoID: JTT5	24B2 Job: 1	5432 JE		91.57		0.00	7,592,	290.27
05/24/22 JE5194	23 AutoID: JTT5	24A2 Job: 1	5443 JE	16,	033.20		0.00	7,608,	323.47
05/31/22 UNR531	2 AutoID: ITX5	31H2 Job: 1	5428 JE		267.75		0.00	7,608,	591.22
05/31/22 SPS531	.2 AutoID: ITX5	31I2 Job: 1	5428 JE	20,	780.69		0.00	7,629,	371.91
05/31/22 SEC531	.2 AutoID: ITX5	31W2 Job: 1	5432 JE	440,	885.36		0.00	8,070,	257.27
05/31/22 UNC531	2 AutoID: ITX5	31U2 Job: 1	5432 JE	4,	196.47		0.00	8,074,	453.74
05/31/22 ABX531	2K AutoID: ITX5	31C2 Job: 1	5439 JE	98,	165.41		0.00	8,172,	619.15
05/31/22 JE5197	97 AutoID: JRV5	31B2 Job: 1	5443 JE		0.00	368,	275.54	7,804,	343.61
05/31/22 ABX531	2K AutoID: ITX5	31F2 Job: 1	5447 JE		14.23		0.00	7,804,	357.84
05/31/22 JE5193	391 AutoID: JYA5	23C2 Job: 1	5452 JE		0.00		44.09	7,804,	313.75
05/31/22 JE5199	25 AutoID: JRV6	01A2 Job: 1	5454 JE	7,	968.00		0.00	7,812,	281.75
DR	* SUB ACCT T	otal *			836.86*	8,119,	555.11*	7,812,	281.75*

## CPF-May 2022

### San Mateo County Mosquito and Vector Control District Cash Activity & Reconciliation to County Statement Capital Project Fund

May 31, 2022

Beginning Cash per District as of Apr 30, 2022 842,713

Reductions

Checks Written (4,317)
Bank Fee (36)
Transfer-Out to General Fund (7,968)

Total Reductions (12,321)

**Additions** 

Quarterly Interest - Transfer-In from General Fund -

Total Additions -

Ending Cash per District as of May 31, 2022 830,392

Cash per County Capital Project Fund Statement 830,392

Difference -

COUNTY OF SAN MATEO Verbose [D E T A I L E D T R I A L B A L A N C E] 05/01/2022-05/31/2022 Page 1 FRI, JUN 10, 2022, 12:56 PM --req: VALENCIR--leg: GL JL--loc: CONTROL---job:15458369 J1751---prog: GL501 <1.86>--report id: GLTBAL01

SORT ORDER: SUB ACCT within SUB UNIT

SELECT ORG SUB UNIT: 02705-02706

St Tr FDGP FUND Lg SUB UNIT Title Director SUB FUND DEPT DIVISION SECTION PROGRAM BUDGET GL 02705 SMC Mosq Abate-CP Proj F Controller 02705 Α 07 02705 00000 00000 00000 00000 00140

SUB ACCT	Date	Primary Ref.	Transaction Description	Debit	Credit	Balance
0111 Claim on Cash	======	=======================================	Prior to 05/01/22	 1,052,638.29	======== === 209,925.02	842,713.27
	05/18/22	JE519110	AutoID: JQB518A2 Job: 15414 JE	0.00	36.17	842,677.10
	, ,	JE519797	AutoID: JRV531B2 Job: 15443 JE	0.00	4,316.87	838,360.23
	05/31/22	JE519925	AutoID: JRV601A2 Job: 15454 JE	0.00	7,968.00	830,392.23
		DR	* SUB ACCT Total *	1.052.638.29*	222.246.06*	830.392.23*

## **San Mateo County Mosquito and Vector Control District ADP Payroll Disbursement**

May 2022

May 31, 2022

<u>-</u>	May 13, 2022	May 27, 2022	Footnotes:
Payroll ACH Disbursement (including	Net Pay & Taxes)		
Total Net Pay	66,944	68,400	
Federal W/H Tax	12,385	12,488	
Social Security Tax	622	1,090	<b>─</b> A
Medicare	3,022	3,070	
CA W/H Tax	5,094	5,112	
CA SUI/DI	1,654	1,709	
Total	89,720	91,869	
ADP Process Fee PPE 4/9/22 & 4/23/22	240	233	
ADP Time & Attend Processing Chrg	-	110	
Total amount for the period	89,961	92,212	
Total amount for the month:	-	182,173	

### Footnotes:

A. Social Security expenditure incurred for seasonal employees and Trustees stipends

GF-May 2022

Num	Date	Name	Memo	Account	Original Amount
21849	05/06/2022	Charles P. Hansen	Retiree Health Insurance Reimb-May '22	1015 · Checking -Union Bank - GF x9757	-553.03
05012022 TOTAL	05/01/2022		Retiree Health Insurance Reimb-May '22	5160 · Retirees - HRA & Medical Reimb	553.03 553.03
21850	05/06/2022	Dennis J Jewell	Retiree Health Insurance Reimb-May '22	1015 · Checking -Union Bank - GF x9757	-553.03
05012022 TOTAL	05/01/2022		Retiree Health Insurance Reimb-May '22	5160 · Retirees - HRA & Medical Reimb	553.03 553.03
21851	05/06/2022	San Mateo County Retirement Asso	oc SM M.A.D.	1015 · Checking -Union Bank - GF x9757	-19,834.80
04232022	04/23/2022		Employee Contribution Pay Period 04/10/2022-04/23/2022 Employer Contribution Pay Period 04/10/2022-04/23/2022 Adjust for Eric Eckstein	5115 · Retirement - Employee Contribut 5110 · Retirement - Employer Contribut 5115 · Retirement - Employee Contribut	8,220.35 11,614.45 -0.01
TOTAL			Adjust for Eric Eckstein	5110 · Retirement - Employer Contribut	19,834.80
21852	05/06/2022	U.S. Bank PARS Account # 6746022	24 Agency Name: San Mateo County Mosquito & Vector Control PPE 04/23/2022	1015 · Checking -Union Bank - GF x9757	-539.78
6746022400-PP4-23 TOTAL	04/23/2022		Alternate Retirement System for Richard Arrow PPE 04/23/2022	5116 · Alternate Retire-Employee Contr	539.78 539.78
21853	05/06/2022	ADP Screening & Selection Service	es Billing A/C: 1466165-8	1015 · Checking -Union Bank - GF x9757	-45.17
1466165-04-2022 TOTAL	04/25/2022		Background check for Seasonal Lab Asst	5310 · Background / drug screening	45.17 45.17
21854	05/06/2022	Aim To Please Janitorial Services	Invoice #46 - Apr 2022	1015 · Checking -Union Bank - GF x9757	-1,200.00
47 TOTAL	04/29/2022		1351 Rollins Janitorial Services-Apr 2022	5340 · Janitorial/Household Expense	1,200.00
21855	05/06/2022	Airgas Dry Ice	QAC40	1015 · Checking -Union Bank - GF x9757	-495.83
9124949626 9125193971	04/19/2022 04/26/2022		Dry Ice (250 lbs) Dry Ice (250 lbs)	5820 · Dry Ice 5820 · Dry Ice	247.79 248.04

GF-May 2022

May ZUZZ					
Num	Date	Name	Memo	Account	Original Amount
TOTAL					495.83
21856	05/06/2022	Amazon Capital Services	Account # ARX6UTA334C06	1015 · Checking -Union Bank - GF x9757	-3,617.59
167J-66PT-1C39	05/01/2022		iPhone cases	5335 · Office Expense	151.24
			Shop tools	5610 Garage Tools	410.48
			Fleet maint supply	5620 · Auto, Hotsy, Plug, Boat, Traile	500.33
			Trail cam batteries	5630 · Ops Equipment & Repairs	54.69
			Safety supplies	5720 · Safety Equipment	92.26
			Work boots for Seasonals	5725 · Apparel - Uniforms & Boots	427.14
			Fish pond salt	5730 · Mosquito Fish	70.81
			Lab supplies	5825 · Lab Supplies	422.25
			Books and outreach materials	5910 · Media and Network	1,488.39
TOTAL					3,617.59
21857	05/06/2022	American Fidelity Assurance Com	pa Payor: 56840	1015 · Checking -Union Bank - GF x9757	-1,553.82
6050960	05/04/2022		Flexible Spending Account (Employee Contrib)	5170 · Actives - Other Benefits	1,553.82
	03/04/2022		Trexible Speriding Account (Employee Contrib)	3170 Actives - Other Berleits	
TOTAL					1,553.82
21858	05/06/2022	Angie Nakano	Reimb Noah's Bagels-Staff meeting	1015 · Checking -Union Bank - GF x9757	-57.48
				·	
Reimb4-25-22	04/25/2022		Reimb Noah's Bagels-Staff meeting	5335 · Office Expense	57.48
TOTAL			-		57.48
21859	05/06/2022	Bay Alarm	A/C #4843626; Inv# 19533532	1015 · Checking -Union Bank - GF x9757	-525.00
19533532	04/15/2022		Security Alarm Monitoring 05/01/2022-07/31/2022 (1415 N Carolan Ave)	5385 · Security and fire alarm	525.00
TOTAL					525.00
21860	05/06/2022	Black Mountain Properties, LLC	Acct. t0000505 San Mateo County-1323 Rollins Rd., Burlingame	1015 · Checking -Union Bank - GF x9757	-72.62
05/01/22 PGE	04/22/2022		PG&E 2/28-3/28/2022	5399 · Facility Lease	72.62
TOTAL					72.62
21861	05/06/2022	Cintas Corporation #464	Payer #15914933	1015 · Checking -Union Bank - GF x9757	-594.07
15914933 Apr2022	04/30/2022		Uniform Services 04/06/22 Inv #4115611593	5725 · Apparel - Uniforms & Boots	154.95

GF-May 2022

Num	Date	Name	Memo	Account	Original Amount
			Uniform Services 04/13/22 Inv #4116313434	5725 · Apparel - Uniforms & Boots	136.41
			Uniform Services 04/20/22 Inv #4116985956	5725 · Apparel - Uniforms & Boots	142.98
			Uniform Services 04/27/22 Inv #4117663319	5725 · Apparel - Uniforms & Boots	159.73
TOTAL					594.07
21862	05/06/2022	Colorprint		1015 · Checking -Union Bank - GF x9757	-2,136.61
29861	04/01/2022		Airboat and drone signs	5920 · Promotion & Printing	544.97
29850	04/01/2022		Larva stickers (1,000 sheets)	5805 · Disease Surveillance	178.83
29841	04/08/2022		District business card magnet (Qty: 3,500)	5910 · Media and Network	1,245.96
29837	04/11/2022		Gift labels (1,000 sheets)	5920 · Promotion & Printing	166.85
TOTAL					2,136.61
21863	05/06/2022	Comcast	A/C #8155200280283815	1015 · Checking -Union Bank - GF x9757	-164.33
8155200280283815	of 05/03/2022		Business Internet 05/08/22-06/07/22 (1351 Rollins)	5575 · Phone - Land Line-AT&T/Comcast	164.33
TOTAL					164.33
21864	05/06/2022	Custom Metal Manufacturing	Invoice #5796	1015 · Checking -Union Bank - GF x9757	-2,746.88
5796	04/19/2022		Table frames for lobby displays (5) PO#02706-1802	5910 · Media and Network	2,746.88
TOTAL					2,746.88
21865	05/06/2022	De Martini / Arnott Painting Co., Inc.	SMCMVCD Lobby & PR Off Walls	1015 · Checking -Union Bank - GF x9757	-820.00
04282022	04/28/2022		Entry lobby & PR office walls	5505 · Facility - Repairs & Maint	820.00
TOTAL					820.00
21866	05/06/2022	Eco Medical Inc.	Invoice #11955	1015 · Checking -Union Bank - GF x9757	-51.45
11955	04/30/2022		Bio-waste container pick-up - Apr 2022	5830 · Lab Biowaste Disposal	49.00
			Temporary Fuel Charge 5%	5830 · Lab Biowaste Disposal	2.45
TOTAL					51.45
21867	05/06/2022	Electro-Optix, Inc.	Invoice #4817523	1015 · Checking -Union Bank - GF x9757	-677.70
4817523	04/20/2022		5X Aspheric Round Handle Magnifier (30)	5910 · Media and Network	677.70
TOTAL					677.70

GF-May 2022

Num	Date	Name	Memo	Account	Original Amount
21868	05/06/2022	Eppendorf North America, Inc.	Customer #4100002587	1015 · Checking -Union Bank - GF x9757	-61.65
4001175905 TOTAL	04/26/2022		Seal for Centrifuge Rotor	5840 · Lab Equip. Maintenance	61.65 61.65
21869	05/06/2022	Fastenal Company	Cust No. CAS180583	1015 · Checking -Union Bank - GF x9757	-69.48
CAS1836711 TOTAL	04/14/2022		Electrical crimp connectors	5620 · Auto, Hotsy, Plug, Boat, Traile	69.48 69.48
21870	05/06/2022	Flyers Energy, LLC	Account 700895	1015 · Checking -Union Bank - GF x9757	-2,689.99
CFS-2982710 TOTAL	04/30/2022		Fuels 04/16/2022-04/30/2022	5735 · Fuel	2,689.99 2,689.99
21871	05/06/2022	Grainger	809934680	1015 · Checking -Union Bank - GF x9757	-1,051.53
7099910452	04/05/2022		Building maint supplies CB Jeeps sprayer valves Bva Tank plumbing parts Wasp & hornet sprays Ops safety supplies	5505 · Facility - Repairs & Maint 5620 · Auto, Hotsy, Plug, Boat, Traile 5705 · Pesticides 5705 · Pesticides 5720 · Safety Equipment	116.42 216.52 179.71 191.81 326.71
TOTAL			Mos fish room suuply	5730 · Mosquito Fish	20.36 1,051.53
21872	05/06/2022	Hashir Products, Inc.	Invoice #05-2304	1015 · Checking -Union Bank - GF x9757	-4,999.75
#1 TOTAL	03/14/2022		Tick removal tweezers (1,900)	5910 · Media and Network	4,999.75 4,999.75
21873	05/06/2022	Izmirian Roofing and Sheet Metal	Customer #20123	1015 · Checking -Union Bank - GF x9757	-7,380.00
11340 TOTAL	04/27/2022		Repair roof leak above locker room in fish bldg. (PO#02706-1787)	5505 · Facility - Repairs & Maint	7,380.00
21874	05/06/2022	James Barry	Inv #141946	1015 · Checking -Union Bank - GF x9757	-140.00

GF-May 2022

Num	Date	Name	Memo	Account	Original Amount
141946	04/22/2022		Fish pond maintenance	5505 · Facility - Repairs & Maint	140.00
TOTAL					140.00
21875	05/06/2022	O'Reilly Automotive, Inc.	Customer #1275593	1015 · Checking -Union Bank - GF x9757	-372.58
2581-411493 TOTAL	04/28/2022		Fluid and oil for fleet maintenance	5620 · Auto, Hotsy, Plug, Boat, Traile	372.58 372.58
TOTAL					372.30
21876	05/06/2022	Occupational Health Centers of Ca	ılifornia	1015 · Checking -Union Bank - GF x9757	-174.00
75070929	04/20/2022		Drug test for Seasonal Lab Asst	5310 · Background / drug screening	61.00
75145588	05/05/2022		Respirator Fit Test Qualitative (Justin)	5720 · Safety Equipment	113.00
TOTAL					174.00
21877	05/06/2022	Quench USA, Inc.		1015 · Checking -Union Bank - GF x9757	-410.00
INV03870795	04/01/2022		Water Dispenser Rental - Apr 2022	5335 · Office Expense	205.00
INV03955246	05/01/2022		Water Dispenser Rental - May 2022	5335 · Office Expense	205.00
TOTAL					410.00
21878	05/06/2022	Rachel Curtis	Reimb outreach supply purchases	1015 · Checking -Union Bank - GF x9757	-94.84
ReimbExp4-28-2022	0 04/28/2022		Reimb outreach supply purchases	5910 · Media and Network	94.84
TOTAL	04/20/2022		Telling outloadin supply parentages	33 TO MOGILE WITH MOTORIN	94.84
21879	05/06/2022	Recology San Mateo County	A/C #731001072	1015 · Checking -Union Bank - GF x9757	-456.00
45685765	04/28/2022		Garbage Service - Apr 2022	5340 · Janitorial/Household Expense	456.00
TOTAL				·	456.00
21880	05/06/2022	Regional Government Services	Inv #13058	1015 · Checking -Union Bank - GF x9757	-127.00
13353	03/31/2022		Mar '22-HR consulting to date \$14,431 against NTE of \$20k (1.27hr)	5325 · HR & Finance Consultant	127.00
TOTAL					127.00
04004	05/00/2005	Outside Outside Doub	L., 40574	404E Obselve III. D. J. OF CT-T	
21881	05/06/2022	Spark Creative Design	Inv #2571	1015 · Checking -Union Bank - GF x9757	-995.00
2571	04/12/2022		Various re-design, layouts & graphics work	5910 · Media and Network	995.00

GF-May 2022

Num	Date	Name	Memo	Account	Original Amount
TOTAL					995.00
21882	05/06/2022	Standard Insurance Company	142979	1015 · Checking -Union Bank - GF x9757	-1,204.87
142979-0001 Apr22 TOTAL	04/18/2022		Long term disability due 05/01/2022	5165 · Long Term Disability - Standard	1,204.87 1,204.87
21883	05/06/2022	Streamline	Invoice No: 112D6F75-0015	1015 · Checking -Union Bank - GF x9757	-370.00
112D6F75-0015 TOTAL	05/01/2022		Streamline Web 5/1/2022-6/1/2022	5475 · Website Hosting / Microsoft	370.00 370.00
21884	05/06/2022	Vision Service Plan	12 173343 0001	1015 · Checking -Union Bank - GF x9757	-484.08
814956737 TOTAL	04/19/2022		Vision plan - May 2022	5145 · Actives - Vision Insurance	484.08 484.08
21885	05/06/2022	Verizon	A/C #271667168-00001	1015 · Checking -Union Bank - GF x9757	-2,048.27
9905093414 TOTAL	04/26/2022		Services for period 03/27-04/26/22 (CalNet) Upgrade iPhone for Matthew	5580 · Phone - Mobile Devices-Verizon 5580 · Phone - Mobile Devices-Verizon	1,621.28 426.99 2,048.27
21886	05/06/2022	U.S. Bank	4246-0445-5564-6391	1015 · Checking -Union Bank - GF x9757	-17,904.95
03222022 TOTAL	03/22/2022		District Credit Card Payment	1040 · US Bank Purchase Card	17,904.95 17,904.95
21887	05/10/2022	Allied Administrators for Delta Den	ta Group No. 7918-7257	1015 · Checking -Union Bank - GF x9757	-2,613.36
07918-07257-Jun22 TOTAL	05/09/2022		Dental Coverage-Jun '22	5135 · Actives - Dental Insurance	2,613.36 2,613.36
21888	05/10/2022	American Mosqiuito Control Assoc	ia AMCA Membership Renewal	1015 · Checking -Union Bank - GF x9757	-6,885.00
300008289 TOTAL	05/09/2022		AMCA Membership Renewal	5330 · Memberships & Subscriptions	6,885.00 6,885.00

GF-May 2022

Num Date Name Memo	Account Original Amount
21889 05/10/2022 City of Burlingame, Water 1015 · Check	king -Union Bank - GF x9757 -1,002.74
53-133346-Apr22 04/25/2022 1 1/2 Inch 02/23/22-04/19/22 5565 · Water	681.55
53-310176-Apr22 04/25/2022 Fireline 02/23/22-04/19/22 5565 · Water	13.15
53-310184-Apr22 04/25/2022 3/4 Inch 02/23/22-04/19/22 5565 · Water	165.40
53-485494-Apr22 04/25/2022 1 Inch meter 02/23/22-4/19/22-1415 N. Carolan Ave 5565 · Water	142.64
TOTAL	1,002.74
21890 05/10/2022 FDAC EBA 51 - SMCMVCD Jun-2022 1015 · Check	king -Union Bank - GF x9757 -28,573.95
FDAC0622-SMCM 05/08/2022 Medical Insurance for Jun-2022 5125 · Actives	es - Medical Insurance 27,747.64
Matthew Nienhuis (May '22 Premium) 5125 · Actives	s - Medical Insurance 826.31
TOTAL	28,573.95
21891 05/10/2022 Lampire Biological Laboratories, Inc A/C # SANMAT 1015 · Check	king -Union Bank - GF x9757 -316.00
443806 05/03/2022 Chicken Blood (PO# 02076-1779) 5815 · Mosqu	uito Blood 316.00
TOTAL	316.00
21892 05/10/2022 PG&E Account No. 5594119880-0 1015 · Check	king -Union Bank - GF x9757 -632.99
5594119880-0 Apr-2 04/27/2022 PGE Elec & Gas for 1415 N Carolan 03/29/2022-04/27/2022 5560 · Gas &	Electricity - PG&E 632.99
TOTAL	632.99
21893 05/10/2022 San Mateo County Transit District Invoice #253AC 1015 · Check	king -Union Bank - GF x9757 -50.00
253AC 05/06/2022 SamTrans Advertising Posting Fee 5/30/22-9/5/22 5910 · Media	and Network 50.00
TOTAL	50.00
21894 05/19/2022 Great-West Life & Annuity Co Group No. 98368 1015 · Check	king -Union Bank - GF x9757 -7,517.49
05072022 05/07/2022 Employee Deferred Comp PPE 05/07/2022 5185 · Actives	es - Deferred Compensation 7,517.49
TOTAL	7,517.49
21895 05/19/2022 San Mateo County Retirement Assoc SM M.A.D. 1015 · Check	king -Union Bank - GF x9757 -19,554.79
05070000 05/07/0000 5445 D "	ment - Employee Contribut 8,083.11
05072022 05/07/2022 Employee Contribution Pay Period 04/24/2022-05/07/2022 5115 · Retirer	ment - Employee Contribut 0,000.11

GF-May 2022

Num	Date	Name	Memo	Account	Original Amount
TOTAL					19,554.79
21896	05/19/2022	U.S. Bank PARS Account # 674602	24 Agency Name: San Mateo County Mosquito & Vector Control PPE 05/07/2022	1015 · Checking -Union Bank - GF x9757	-539.78
6746022400-PP5-7 TOTAL	-: 05/07/2022		Alternate Retirement System for Richard Arrow PPE 05/07/2022	5116 · Alternate Retire-Employee Contr	539.78 539.78
21897	05/19/2022	Aim To Please Janitorial Services	Invoice #48 - Apr 2022	1015 · Checking -Union Bank - GF x9757	-162.50
48 TOTAL	05/05/2022		1415 N Carolan Janitorial Services-Apr 2022	5340 · Janitorial/Household Expense	162.50 162.50
21898	05/19/2022	Airgas Dry Ice	QAC40	1015 · Checking -Union Bank - GF x9757	-508.43
9125459795 9125700232 TOTAL	05/03/2022 05/10/2022		Dry Ice (256 lbs) Dry Ice (256 lbs)	5820 · Dry Ice 5820 · Dry Ice	253.68 254.75 508.43
21899	05/19/2022	American Fidelity Assurance	Payor: 56840	1015 · Checking -Union Bank - GF x9757	-457.98
D458245 TOTAL	05/19/2022		Life/Acc/Cancer EE Insurance for May-2022	5170 · Actives - Other Benefits	457.98 457.98
21900	05/19/2022	Bay Alarm	A/C #4630126	1015 · Checking -Union Bank - GF x9757	-289.71
19612514 TOTAL	05/15/2022		Security Alarm Monitoring 06/01/22-09/01/22 (1323 Rollins Rd)	5385 · Security and fire alarm	289.71 289.71
21901	05/19/2022	Black Mountain Properties, LLC		1015 · Checking -Union Bank - GF x9757	-11,266.19
05/10/22 PGE Jun Rent/CAM TOTAL	05/10/2022 05/18/2022		PG&E 3/29-4/27/2022 Jun-2022 Rent-1323 Rollins Rd., Burlingame,CA Est CAM	5399 · Facility Lease 5399 · Facility Lease 5399 · Facility Lease	90.19 7,944.00 3,232.00 11,266.19
21902	05/19/2022	Colorprint	Inv #30233	1015 · Checking -Union Bank - GF x9757	-41.93
30233	05/13/2022		Uniform name badges (2 Seasonals)	5725 · Apparel - Uniforms & Boots	41.93

GF-May 2022

Num	Date	Name	Memo	Account	Original Amount
TOTAL					41.93
21903	05/19/2022	Comcast	A/C #8155200280658818	1015 · Checking -Union Bank - GF x9757	-174.28
8155200280658818 TOTAL	81 05/15/2022		Business Internet 05/20/22-06/19/22 (1415 N Carolan)	5575 · Phone - Land Line-AT&T/Comcast	174.28 174.28
21904	05/19/2022	Fisher Scientific	Account No. 058330-001	1015 · Checking -Union Bank - GF x9757	-515.11
2640911 TOTAL	05/10/2022		PCR Supply	5845 · Lab PCR Supplies	515.11 515.11
21905	05/19/2022	Flyers Energy, LLC	Account 700895	1015 · Checking -Union Bank - GF x9757	-2,560.57
CFS-2994740 TOTAL	05/15/2022		Fuels 05/01/2022-05/15/2022	5735 · Fuel	2,560.57 2,560.57
21906	05/19/2022	Fusion Cloud Company, LLC	Customer No. 3789973	1015 · Checking -Union Bank - GF x9757	-500.03
9502906 TOTAL	05/17/2022		Phone System Jun-2022	5570 · Phone - VOIP - Fusion/MegaPath	500.03 500.03
21907	05/19/2022	Grainger	809934680	1015 · Checking -Union Bank - GF x9757	-555.71
7100610463	05/05/2022		Restroom cleaning supply Mirror for rollup door Extension cord parts Hose adapter for Hotsy BVA tank reapir parts & field equip Safety supplies Cooler jugs for dry ice	5340 · Janitorial/Household Expense 5505 · Facility - Repairs & Maint 5610 · Garage Tools 5620 · Auto, Hotsy, Plug, Boat, Traile 5705 · Pesticides 5720 · Safety Equipment 5805 · Disease Surveillance	35.93 78.35 70.03 6.07 103.27 154.41 93.92
TOTAL			Lab insectory supply	5825 · Lab Supplies	13.73 555.71
21908	05/19/2022	Jarvis Fay LLP	Invoice #16416	1015 · Checking -Union Bank - GF x9757	-1,323.00
16416	04/30/2022		Board Matters (.6hr) - Legal Services thru Apr-2022 Labor Negotiation (2.7hrs)	5350 · Legal Services 5350 · Legal Services	159.00 715.50

GF-May 2022

Num	Date	Name	Memo	Account	Original Amount
			Architectural RFP (1.9hrs)	5350 · Legal Services	448.50
TOTAL					1,323.00
21909	05/19/2022	Occupational Health Centers of Ca	lif Account #N23-1060276454	1015 · Checking -Union Bank - GF x9757	-61.00
75312620	05/11/2022		Drug test for Seasonal Tech	5310 · Background / drug screening	61.00
TOTAL					61.00
21910	05/19/2022	PG&E	Account No. 5584709654-6	1015 · Checking -Union Bank - GF x9757	-490.98
5584709654-6 Apr	22 04/27/2022		1351 Rollins Site 03/29/2022-04/27/2022	5560 · Gas & Electricity - PG&E	490.98
TOTAL					490.98
21911	05/19/2022	Public Agency Retirement Services	s ( Customer #SAN400	1015 · Checking -Union Bank - GF x9757	-306.00
50637	05/06/2022		PARS Alternate Retirement System Fees PE 03/31/2022	5325 · HR & Finance Consultant	306.00
TOTAL					306.00
21912	05/19/2022	Redwood Trading Post		1015 · Checking -Union Bank - GF x9757	-197.73
1000253558	04/07/2022		Mud boots (3)	5725 · Apparel - Uniforms & Boots	148.30
1000253132	04/07/2022		Mud boots for Kim	5725 · Apparel - Uniforms & Boots	49.43
TOTAL					197.73
21913	05/19/2022	Regional Government Services	Inv #13489	1015 · Checking -Union Bank - GF x9757	-272.00
13489	05/18/2022		Apr '22-HR consulting to date \$14,703 against NTE of \$20k (2.72hrs)	5325 · HR & Finance Consultant	272.00
TOTAL					272.00
21914	05/19/2022	RMT Landscape Contractors, Inc.	Customer #M332	1015 · Checking -Union Bank - GF x9757	-790.00
20220551	05/10/2022		Landscape Maintenance May-2022 (1351 Rollins Rd)	5505 · Facility - Repairs & Maint	495.00
			Landscape Maintenance (1415 N Carolan Ave)	5505 · Facility - Repairs & Maint	295.00
TOTAL					790.00
21915	05/19/2022	Target Specialty Products	Customer ID 5005852	1015 · Checking -Union Bank - GF x9757	-3,401.13
INVP500793098	05/09/2022		Trapper T-Rex Sanp Trap Rat 12/Cs (50 Cases) (PO #02706-1806)	5705 · Pesticides	3,401.13

GF-May 2022

May 2022

Num	Date	Name	Memo	Account	Original Amount
TOTAL					3,401.13
21916	05/19/2022	The Goodyear Tire & Rubber Co.	A/C #632593-0001	1015 · Checking -Union Bank - GF x9757	-420.94
184-1096764 TOTAL	04/25/2022		Tires for Airboat Trailer	5620 · Auto, Hotsy, Plug, Boat, Traile	420.94 420.94
21917	05/19/2022	U.S. Bank	4246-0445-5564-6391	1015 · Checking -Union Bank - GF x9757	-16,507.71
04222022 TOTAL	04/22/2022		District Credit Card Payment	1040 · US Bank Purchase Card	16,507.71 16,507.71
21918	05/19/2022	Bay Alarm	A/C #4843626; Inv# 19581819 & 19581491	1015 · Checking -Union Bank - GF x9757	-340.33
19581819/1958149	91 04/29/2022		Instrusion Alarm Monitoring Installation-2nd 1/2 Deposit (1415 N Carolan Ave) Security Alarm Monitoring 4/29-4/30/2022 (Pro-rated)	5385 · Security and fire alarm 5385 · Security and fire alarm	325.00 15.33
TOTAL			· ,	·	340.33
				CHECK TOTAL	186,102.54

Note: Previous month's check numbers were 21784-21848. Current month's check numbers are 21849-21918 (70 checks).

CPF-May 2022

May 2022

Num	Date	Name	Memo	Account	Original Amount
1083	05/06/2022	Enterprise FM Trust	Customer No. 458563	1025 · Checking -Union Bank -CPF x6913	-4,316.87
FBN4464970	05/04/2022		22NCN8-2018 NISS Frontier- May 2022	6030 · Vehicle Leases	298.49
			22NCNB-2018 NISS Frontier	6030 · Vehicle Leases	298.49
			22NCNF-2018 NISS Frontier	6030 · Vehicle Leases	33.70
			22NCNJ-2018 NISS Frontier	6030 · Vehicle Leases	33.70
			23CDWF-2020 Subaru Forester	6030 · Vehicle Leases	318.64
			23LVXF-2019 NISS Frontier (Kim)	6030 · Vehicle Leases	405.59
			23LW6S-2019 NISS Frontier (Lab)	6030 · Vehicle Leases	455.33
			23MVV2-2020 NISS Frontier	6030 · Vehicle Leases	391.87
			23MVW2-2020 NISS Frontier	6030 · Vehicle Leases	391.88
			23MVW3-2020 NISS Frontier	6030 · Vehicle Leases	391.88
			23MVW8-2020 NISS Frontier	6030 · Vehicle Leases	129.32
			25QSHX-2022 FORD Explorer (4-/4-4/30/22)	6030 · Vehicle Leases	422.46
			25QSHX-2022 FORD Explorer (May-2022)	6030 · Vehicle Leases	745.52
TOTAL					4,316.87
				CHECK TOTAL	4,316.87

Note: Previous month's check number was 1082. Current month's check number is 1083 (1 check).

## San Mateo County Mosquito & Vector Control Credit Card Transaction Detail by Account May 2022

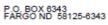
May 2022

Type Date Num Name Memo Split **Amount** 1040 · US Bank Purchase Card 1045 · US Bank Visa Brian x8037 Credit Card Charge 04/23/2022 246921 Misc Office Supplies 5335 · Office Expense 156.26 Costco 5340 · Janitorial/Household Expense 142.90 Janitorial Cleaning & Paper Supplies Credit Card Charge 04/23/2022 246921 Misc-Lab Caron-Maintenance kit for Environ. Chamber 5840 · Lab Equip. Maintenance 176.53 Credit Card Charge 04/25/2022 247893 Clearbags - 500 clear bags for mosq. fish 5730 · Mosquito Fish 59.97 Misc-Ops Credit Card Charge 04/26/2022 246921 Caron - Filters for condensate recirculator 5840 · Lab Equip. Maintenance 410.67 Misc-Lab Credit Card Charge 04/29/2022 244921 Add new user - IT Director Matthew 5465 · Computer Software 219.45 Docusign Credit Card Charge 05/08/2022 244309 Microsoft Add'nl user to online email account 5475 · Website Hosting / Microsoft 38.63 1,204.41 Total 1045 · US Bank Visa Brian x8037 1050 · US Bank Visa Admin x5992 Credit Card Charge 04/26/2022 244310 FasTrak Replenish bridge tolls 5215 · Conferences / Workshops Staff 25.00 Credit Card Charge 04/26/2022 244921 Misc- Outreach Safari LTD-Transport & display mosq. larvae for educ events 5910 · Media and Network 130.31 Credit Card Charge 04/27/2022 244310 Misc-Lab Taylor and Francis-Reference document on ticks 5825 · Lab Supplies 55.00 MISAC Credit Card Charge 04/27/2022 247078 Membership renewal 2021-2022 (IT) 5330 · Memberships & Subscriptions 130.00 MISAC Credit Card Charge 04/27/2022 247078 Membership renewal 2022-2023 pro-rated (IT) Memberships & Subscriptions 65.00 Credit Card Charge 04/28/2022 420785 Misc-Ops Action Towing-Tow 1950 power wagon to 1415 N. Carolan 5615 · Garage Repairs Outside 240.00 Credit Card Charge 04/29/2022 242753 Misc-Ops Allied Fluid-Gaskets for sealing both BVA tank lids 5705 · Pesticides 83.98 Credit Card Charge 05/02/2022 244921 Mosyle Business Manage Apple iPads & Mac-May '22 Subscriptn 5465 · Computer Software 28.75 MISAC · Memberships & Subscriptions Credit Card Credit 05/03/2022 747078 Refund membership renewal 2021-2022 (IT) -130.00 Credit Card Credit 05/04/2022 243990 Best Buy Credit for fraud charge claim 5335 · Office Expense -212.49 Credit Card Charge 05/04/2022 244921 Misc-Ops Trailpals-Door hold backs and fans for drone trailer 5620 · Auto, Hotsy, Plug, Boat, Traile 129.75 Credit Card Charge 05/05/2022 240095 Scholastic Inc. Handouts for children outreach program 5910 · Media and Network 966.23 Credit Card Charge 05/11/2022 240113 Gaia GPS Distance mapping for tick flagging 5805 · Disease Surveillance 19.99 Credit Card Charge 05/11/2022 246921 Costco Misc Office Supplies 5335 · Office Expense 20.79 Janitorial Cleaning & Paper Supplies 5340 · Janitorial/Household Expense 300.26 Credit Card Charge 05/12/2022 244921 Misc-Lab DoMyOwn Pest Control-Insecticide for YJ baiting project 5825 · Lab Supplies 80.59 Credit Card Charge 05/18/2022 240552 Rock Auto CB jeep fleet maintenance parts 5620 · Auto, Hotsy, Plug, Boat, Traile 313.19 Credit Card Charge 05/18/2022 244450 Summit Racing Equipme Tie rod end boots & grease gun holders for fleet maint 5620 · Auto, Hotsy, Plug, Boat, Traile 166.41 Credit Card Charge 05/18/2022 Educ outreach in collaboration with SMC library system 5910 · Media and Network 244939 Lakeshore Learning 163.88 Total 1050 · US Bank Visa Admin x3805 2.576.64

TOTAL 1040 · US Bank Purchase Card

3,781.05



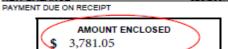




000000886 01 SP 0.530 106481506153672 P

SMCMVCD ATIN DISTRICT MANAGER 1351 ROLLINS RD BURLINGAME CA 94010-2409





May 2022

U.S. BANK CORPORATE PAYMENT SYSTEMS P.O. BOX 790428 ST. LOUIS, MO 63179-0428

002028876 002028876

		CORPOR	ATE ACCO	UNT SUM	IMARY		
SMCMAD	Previous Balance +	And Other Charges	Cash + Advances +	Cash Advance Fees +	Late Payment Charges	- Credits - Payments	New Balance
Company Total	\$34,412.66	\$4,123.54	\$0.00	\$.00	\$0.00	\$342.49 \$17,904.9	5 \$20,288.76

CORPORATE ACCOUNT ACTIVITY					
SMCMAD TOTAL CORPORATE ACTIVITY \$17,904.95CR					
Post Tran Date Date	Reference Number	Transaction Description	Amount		
05-16 05-14	74798262136000000000947	PAYMENT - THANK YOU 00000 C	17,904.95 PY		

BRIAN WEB	ER	CREDIT \$0.0	T <b>S</b> P	URCHASES \$1,204.41	s c	ASH ADV \$0.00	TOTAL ACTIVITY \$1,204.41	
Post Tran Date Date	Reference Number		Transacti	on Descript	ion			Amount
04-25 04-22 04-25 04-23 04-26 04-26 04-27 04-25 05-02 04-29	24692162112100312 24692162113100004 24692162116100418 24789302116176900 24492152120027413	501816 791885 038205	CARON P CARON P CLEARBA	RODUCTS	& SERVI & SERVI 12630 TN	788-9968 CA 740-374-2770 740-374-2770	OH	299.16 176.53 410.67 59.97 219.45

CUSTOMER SERVICE CALL	ACCOUNT NUMBER		ACCOUNT SUMMARY	
800-344-5696			PREVIOUS BALANCE PURCHASES & OTHER CHARGES	34,412.66 4,123.54
	STATEMENT DATE	DISPUTED AMOUNT	CASH ADVANCES	.00
	05/23/22	.00	CASH ADVANCE FEES	.00
			CHARGES	.00
SEND BILLING INQUIRIES TO:	AMOUN	IT DUE	CREDITS	342.49
U.S. Bank National Association	AWIOUN	II DOE	PAYMENTS	17,904.95
C/O U.S. Bancorp Purchasing Card Program P.O. Box 6335 Fargo, ND 58125-6335	20,288.76		ACCOUNT BALANCE	20,288.76

Company Name: SMCMVCD	
Corporate Account Number:	
Statement Date: 05-23-2022	

Post Tran Date Date	Reference Number	Transaction Description	Amount
05-09 05-08	24430992128400819014843	MSFT * E0100IJXXK MSBILL.INFO WA	38.63
SMCMVCD /	ADMIN CRED \$342	ITS PURCHASES CASH ADV TOTAL ACTIVITY 49 \$2,919.13 \$0.00 \$2,576.64	
ost Tran Date Date	Reference Number	Transaction Description	Amount
4-27 04-26 4-27 04-26 4-28 04-27 4-29 04-28	24431062116075036456111 24492162117000004057447 24431062117200221100543	FASTRAK CSC 415-486-8655 CA SP SAFARILTD HTTPSWWW.SAFA FL TAYLOR & FRANCIS 800-354-1420 FL ACTION TOWING AND AUTO RE REDWOOD CITY CA	25.00 130.31 55.00 240.00
4-29 04-28 4-29 04-27	24207852118031800063579		240.00 130.00
4-29 04-27 4-29 04-27 5-02 04-29 5-03 05-02	24707802118030045392041 24707802118030045392058 24275392121900011576299 24492162122000030763037	MISAC 714-738-5309 CA MISAC 714-738-5309 CA MISAC 714-738-5309 CA ALLIED FLUID PRODUCTS COR 510-6543274 CA MOSYLE BUS' MOSYLE BUS HTTPSBUSINESS FL BESTBUYCOM806604960362 888BESTBUY MN MISAC 714-738-5309 CA TRAILPALS 844-296-5008 OR SCHOLASTIC EDUCATION JEFFERSONCITY MO	130.00 65.00 83.98 28.75
5-04 02-22 5-05 05-03 5-05 05-04 5-06 05-05	24399002053503578057212 74707802124030044559357	BESTBUYCOM80604960362 888BESTBUY MN MISAC 714-738-5309 CA	212.49 CF 130.00 CF 129.75 966.23
5-05 05-04 5-06 05-05	24492152124852232777754 24009582126600139167096 24011342131000029219644	TRAILPALS 844-296-5006 OR SCHOLASTIC EDUCATION JEFFERSONCITY MO	129.75 966.23
5-12 05-11 5-12 05-11 5-13 05-12 5-18 05-18	24692162131100427556304 24492152132745554360466 24055232138819543964879	GAIA GPS MEMBERSHIP WWW.GAIAGPS.C CA COSTCO DELIVERY 654 800-788-9968 CA DO MY 0WN 865-581-7378 CA ROCK AUTO ROCKAUTO.COM WI	19.99 321.05 80.59 313.19
)5-18 05-18 )5-19 05-18 )5-19 05-18	24055232138819543964879 24445002139600092525237 24493982138700472560674	SUMMIT RACING MAIL ORDER 800-230-3030 OH	313.19 166.41 163.88

Department: 00000 Total: Division: 00000 Total: \$3,781.05 \$3,781.05

**Finance Committee Meeting** 

July 5, 2022

Agenda Item 4B

SUBJECT: Consider recommending the Board approve the Capital purchase of a QuantStudio 5 Real-Time PCR System

#### **SUMMARY**

Staff is asking the Finance Committee to recommend the Board approve the Capital Fund purchase of a Thermo Scientific QuantStudio 5 Real-Time PCR System. This equipment will be used by laboratory staff to test for the presence of pathogens such as West Nile virus (WNV) and *Borrelia burgdorferi*, in biological specimens.

#### **BACKGROUND AND STATUS**

The District began in-house molecular testing of mosquitoes and ticks for pathogens in 2013. Since then, the breadth of applications for this technology, as well as the number of samples processed per year, has steadily increased. In-house molecular testing allows for rapid results with a high level of sensitivity and specificity. These aspects are important in making decisions on critical public health interventions, such as conducting adult mosquito control applications.

Staff is requesting the approval of a purchase of a QuantStudio 5 Real-Time PCR System at a total cost of \$45,002.63. The District's current thermocycler, the ABI 7500 Fast Real-Time PCR System, has been a reliable workhorse for laboratory testing needs for the past nine years. However, while this instrument was state-of-the-art when it was introduced in 2005, many advancements in technology have been made since then. The QuantStudio 5 accommodates the latest fluorescent reporters used in multiplex PCR reactions and incorporates enhanced electronic record security features.

The proposed instrument was selected for several reasons. In addition to improved data accuracy and sensitivity in qPCR reactions, the QuantStudio 5 is designed to be used with the same (Thermo Fisher) reagents and protocols already in use by the District, the California Department of Public Health laboratory, and a majority of vector control districts statewide that perform inhouse WNV testing. Keeping testing equipment and chemistry in line with other vector control

labs allows the District to collaborate on improved or modified protocols, help troubleshoot issues, and share resources when supply shortages of consumables occur, as was the case during the COVID-19 pandemic. Several other vector control laboratories that currently use the QuantStudio 5 were consulted on their experience and all gave positive feedback.

The QuantStudio 5 is manufactured and sold only by Thermo Fisher Scientific. A sole source document is attached. Pricing reflects a trade-in credit for the District's ABI 7500 Fast Real-Time PCR System, on-site training, and a 1-year service and maintenance plan.

Item	List Price	Quote Price	Description
QuantStudio 5 Real-Time	\$ 51 200 00	¢ 51 200 00	Thermocycler and laptop
PCR System	\$ 51,200.00 \$ 51,200.00		control unit
RNase Verification Plate	\$ 834.00	\$ 0.00	Calibration tool
Optical Adhesive Covers	\$ 89.50	\$ 0.00	Startup consumables bundle
Fast 96W Hardshell Plates	\$ 131.00	\$ 0.00	Startup consumables buildle
Smartstart QS 3/5, 1 Day	\$ 2,605.00	\$ 0.00	Orientation/Training Session
AB Assurance Plan	\$ 6,280.00	\$ 6,280.00	1-year service and
AB Assurance Plan	\$ 0,280.00	\$ 6,280.00	maintenance agreement
Trade in Credit		-\$ 13,000.00	Trade in—ABI Fast 7500
Est. Shipping & Handling		\$ 522.63	
Total		\$ 45,002.63	

#### STRATEGIC OBJECTIVES SUPPORTED:

Objective 2b. Monitor the distribution of vector-borne diseases in local vectors.

**Objective 9b.** Adequately maintain and improve District physical assets and equipment and keep them up to date with the best technology available.

#### REFERENCE MATERIALS ATTACHED:

- 1. Quote for QuantStudio 5
- 2. Sole Source Statement from Thermo Fisher Quote for QuantStudio 5
- 3. QuantStudio 5 information brochure

Quotation: \$4703158 April 26, 2022

To place an order from this quote, sign in to your account at thermofisher.com

Alternatively, you can email your order to NAInstrumentOrders@thermofisher.com or Fax it to 877-680-2537.

To ensure you receive your discount pricing, please clearly reference your quotation number on your purchase order. Please issue your **Purchase Order to: Life Technologies Corporation.** 

We now offer highly competitive financing options with low monthly payments. Please contact your local sales representative for more information on how we can meet your financing needs.

#### **Life Technologies Corporation**

3175 Staley Road

Grand Island, New York 14072 USA Fax No.: 1-800-331-2286 USA To Order: 1-800-955-6288 USA

www.thermofisher.com

**Valid From** : 04/25/2022

**Valid To** : 08/15/2022

Freight Terms : FOB FACTORY - FRT

**QUOTED** 

Payment Terms : Net 30

SAN MATEO COUNTY MVCD

•

1351 ROLLINS RD

BURLINGAME CA 94010 US

ATTN:

WE ARE PLEASED TO QUOTE ON YOUR REQUIREMENT AS FOLLOWS

Item No	SKU	Description	Min Qty	List Price	Net Price	Extended Price
1	A28568	QS5 0.1ML QPCR SYSTEM, LAPTOP EACH Dell Laptop computer minimum specs: * Processor speed of 2.7GHz minimum * 4GB Ram memory minimum * Windows 10 Operating system * 250GB hard drive minimum * DVD RW drive	1	\$51,200.00	\$51,200.00	\$51,200.00
2	4351979	FAST 96 WELL RNASE P VERIF PLATE	1	\$834.00	\$0.00	\$0.00
3	4360954	OPTICAL ADHESIVE COVERS 25 PCS/ PACK	1	\$89.50	\$0.00	\$0.00

Item No	SKU	Description	Min Qty	List Price	Net Price	Extended Price
4	4483485	FAST 96W HARDSHELL PLATE CLEAR ,20 PCS PK MicroAmp® EnduraPlate Optical 96-Well Fast Clear Reaction Plate with Barcode, 0.1mL, 20 plates	1	\$131.00	\$0.00	\$0.00
		Applied Biosystems® MicroAmp® EnduraPlate™ plastic consumables offer excellent PCR or qPCR performance in formats developed to meet your experimental needs. All of our plastic consumables are validated with Applied Biosystems® instruments for optimal fit and performance. With the new EnduraPlate™ reaction plates, there is now a solution for work that requires special handling and an even greater degree of durability for use with multi-instrument experiments				
5	S202	TRADE-IN CREDIT EACH We are offering a \$13000.00 trade-in credit for the return of your Model 7500 fast pcr instrument. Serial number 275014989. The credit is being offered in advance and is contingent upon purchase of the new instrument and Life Technologies receiving good and clear title to, and possession of, the trade-in instrument accompanied by the original Certification of Decontamination (see below) Pickup at Delivery after installation of new instrument. You may take the credit for the return of the trade-in instrument off the dollar value of your purchase order. The purchase order must reflect the trade-in dollar amount as a separate line item. After your purchase order is received, you will receive a Return Authorization letter (RA), and a Certificate of Decontamination. The Certificate of Decontamination MUST be completed and faxed back to Life Technologies prior to the instrument return and the original Certificate of Decontamination must be placed on the on the outside of the crate. If our receipt of the trade-in instrument is not confirmed within 30 days after installation	1	\$0.00	-\$13,000.00	-\$13,000.00

Quotation: \$4703158 April 26, 2022

Item No	SKU	Description	Min Qty	List Price	Net Price	Extended Price
		of your new instrument, you will be invoiced for and must pay the amount of the advanced credit given.				
		PRICE FOR THE NEW INSTRUMENT AFTER TRADE-IN CREDIT HAS BEEN APPLIED WILL BE \$38200.00.				
6	A28807	SMARTSTART, QS 3/5, 1DAY, CS EACH	1	\$2,605.00	\$0.00	\$0.00
7	ZG11SCQS 5FAST	AB ASSURANCE,QSTUDIO5,0.1ML PC	1	\$6,280.00	\$6,280.00	\$6,280.00

Estimated Shipping & Handling : \$522.63

Total: \$45,002.63



Quotation: S4703158

April 26, 2022

This quotation, and Life Technologies' **GENERAL TERMS AND CONDITIONS OF SALE** (which are incorporated by reference into this quotation and any resulting contract), set out the terms on which Life Technologies is offering to sell the product(s) or service(s) listed in this quotation. By issuing a purchase order or otherwise ordering or accepting product(s) or services, you expressly confirm that you intend to be bound by and agree to the terms of this quotation and Life Technologies' General Terms and Conditions of Sale to the exclusion of all other terms not expressly agreed to in writing by an authorized representative of Life Technologies, and that the purchase and sale transaction between you and Life Technologies is subject to and will be governed by this quotation and Life Technologies' General Terms and Conditions of Sale.

Customers may be required to evaluate as a discount, for cost-reporting purposes, the value of any Product listed as \$0.00 on any invoice. The Product listed as \$0.00 represents an in-kind discount and is included in the total fair market value price for the instrument product.

Life Technologies' General Terms and Conditions of Sale can be found on Life Technologies' website at http://www.thermofisher.com/termsandconditions under the "terms and conditions" link at the bottom of the webpage.



Quotation: \$4703158 April 26, 2022

NOTE: Customer MUST reference quotation number when ordering to receive discounts

#### ADDITIONAL TERMS AND CONDITIONS OF QUOTATION

- 1. This quotation shall apply only to direct order purchases. In order to receive quoted prices, the quotation number must be referenced at time of order. Credits will not be issued for orders not referencing quotation numbers.
- 2. The effective dates of this quotation appear on the first page unless otherwise noted.
- 3. Percentage discounts in this quotation will be calculated from our current price for the applicable product. Discounts will be calculated from single unit catalog price. We reserve the right to change our prices at any time. Any increase or decrease to the price of a product would result in a change to your discounted price. Certain discounts are based on categories of products (e.g., "Pricing Product Line" or "PPL" discounts) that might change over time. We reserve the right to re-align products within a category or add or remove products to or from a specific category at any time. Such realignment, addition or removal may result in a change to your discounted price for a particular product.
- 4. We may terminate this quotation upon written notice.
- 5. This quotation contains our confidential pricing information which if disclosed to third parties could cause competitive harm to us. Subject to overriding obligations to third party funding agencies or governmental entities, the customer agrees to keep all pricing information contained herein confidential.

Jennifer Anderson Sales Representative





# Applied Biosystems™ QuantStudio™ 5 Real-Time PCR System differentiating features

Instrument Model Number: Applied Biosystems QuantStudio 5 Real-Time PCR System

Instrument Description: The QuantStudio 5 Real-Time PCR System is available in either 0.1ml 96-well, 0.2ml 96-well, or 384-well plate block formats and is ideal for users who need superior performance, maximum dye versatility, and security options in a Real-Time PCR system that is affordable and easy to use. The optimized Design and Analysis software is suitable for both first-time and experienced users. When connected to the Thermo Fisher Cloud, you can access your data wherever and whenever you want. Utilizing proven OptiFlex™ technology (featuring a bright white LED with 5 coupled channels for 384-well or 6x6 decoupled channels for 96-well) and 6 Veriflex™ zones, the QuantStudio 5 System delivers superior data accuracy and sensitivity for a broad range of genomic applications. The QuantStudio 5 System also offers the built-in software feature of electronic record security and prevention of unauthorized instrument access supports compliance with 21 CFR Part 11 FDA guidelines.

Manufacturer: Life Technologies Corporation

Life Technologies is the sole manufacturer and vendor of the QuantStudio 5 Real-Time PCR System (Part Numbers A28138, A28139, A28140, A28568, A28569, A28570, A28573, A28574, A28575). Life Technologies does not have any authorized agents, distributors, or dealers in the United States or Canada for the above listed instrument systems.

#### Technology overview

Real-Time PCR Overview

Polymerase Chain Reaction (PCR) is a powerful technology that amplifies DNA or cDNA targets up to a million-fold. Real-Time PCR amplifies the target in the presence of fluorescent dyes and the instrument captures the fluorescent signal in "real-time" to determine how many copies of DNA are present at each cycle. The ability of the real-time PCR instrument to monitor the amount of target that amplifies over the course of the run enables very precise, sensitive and accurate quantitative measurements to determine the number of starting copies in the reaction.

Real-Time PCR amplifies DNA exponentially, doubling the number of molecules present with each amplification cycle. The increase of fluorescent signal is directly proportional to the amount of PCR product generated in the exponential phase of the reaction. The number of cycles and the amount of PCR end-product can be used to calculate the initial quantity of genetic material by comparing the final quantity with a known standard.

Fluorescent reporters used include double-stranded DNA (dsDNA)-binding dyes, or dye molecules attached to PCR primers or probes that are incorporated into the product during amplification. By plotting

For Research Use Only. Not for use in diagnostic procedures.

## applied biosystems



# QuantStudio 3 and QuantStudio 5 Real-Time PCR Systems

Just the right everything



### Data within your reach

Applied Biosystems™ QuantStudio™ 3 and 5 Real-Time PCR Systems allow you to remotely monitor your runs, as well as easily access and securely share results with colleagues anywhere, anytime with Connect, our cloud-based platform. When your data are always within reach, the answers shaping the future of science are never far away.



#### Interactivity

 Run and edit directly from touchscreen



#### **Accessibility\***

- Access experiment runs from any location, anytime, with remote monitoring
- Wi-Fi-enabled connectivity
- Utilize portable devices to quickly analyze data when you need to



#### Connectivity\*

- Telemetry data monitoring to proactively anticipate maintenance needs
- Calendars to schedule time on shared instruments for the best utilization and return on investment
- Integration with scientific analysis apps and peer collaboration tools
- Remote support from our services team
- World-class data security on an Amazon Web Services<sup>™</sup> platform



#### Collaboration\*

- Quickly share data sets and protocols online
- Send large files securely around campus or around the world
- Integrate and analyze multiple data sets and data types into one project

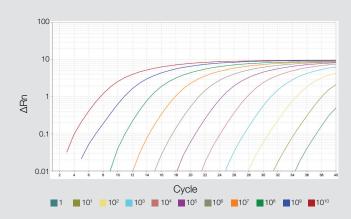
Obtain results you can trust—Detect differences in target quantity as small as 1.5-fold in singleplex reactions and obtain 10 logarithmic units of linear dynamic range (Figure 1).



#### Helps save valuable time-

Applied Biosystems<sup>™</sup> VeriFlex<sup>™</sup> Blocks with 3 or 6 independent temperature zones provide flexibility to run multiple

experiments simultaneously. Fast thermal cycling is also available, enabling results in less than 30 minutes.



**Figure 1. Real-time PCR reproducibility.** This plot shows results from amplification of KAZ plasmid DNA in 10-fold dilutions using the 96-well block. The data show highly reproducible results over 10 logarithmic units of input template amount, illustrating the broad linear dynamic range of the system.

<sup>\*</sup> Internet access and Connect cloud-based account required.

## Simple, intuitive interface—at your fingertips

The interactive touchscreen interface and simplified Applied Biosystems™ QuantStudio™ Design and Analysis Software make it easy to get started and stay organized.

- Software can be accessed either via desktop or online
- Easily identifiable icons guide you through the workflow to set up runs and analyze experiments
- Graphical interface allows easy editing of experimental conditions and viewing of plate layout (Figure 2A)

- Manipulate view to a particular graph or data point (Figure 2B)
- Option to pause a real-time PCR run on demand
- Preoptimized protocol templates allow quick selection of default protocols for standard applications
- Locked workflow feature allows for experimental consistency in tightly controlled environments

## Service and support plans designed for you

Our extended warranty plans are designed to maximize instrument performance and help ensure availability of critical systems with preventive maintenance, proactive instrument monitoring, remote diagnostic capabilities, and—should one of your instruments require repair—fast response. Benefits include:

- Guaranteed 2 business day response time\*
- Scheduled on-site planned maintenance (PM)
- Parts, labor, and travel for repair
- Remote instrument diagnostics
- Priority access to remote service engineer

To learn more about our services and support solutions, go to thermofisher.com/instrumentservices



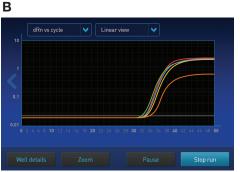


Figure 2. Graphical interface. Software allows (A) easy editing of thermal cycling conditions and viewing of plate layout, and (B) viewing of amplification plots and drilling down to a subset of sample wells.

**Get started quickly**—Instrument is factory-calibrated for optical and thermal accuracy, quick installation, and immediate use.

**Skip the learning curve**—Sign into EducationConnect with your Connect account for an online course on installing, operating, and maintaining your instrument. To begin the course, go to thermofisher.com/quantstudio3-5training.

**Maximize benchtop space**—Compact instrument can be configured as a stand-alone unit or with a computer to fit most laboratory needs (instrument dimensions: 27 x 50 x 40 cm).



Establish standard operating procedures and compliance with ease—Locked protocol templates, in-run quality control (QC) feedback, and QC traceability of consumables

offer greater control of experimental data. Real-time data markup language (RDML) export is available for compatibility with MIQE guidelines.

<sup>\*</sup> Guaranteed response times vary by region.

## Technical specifications





	QuantStudio 3 Real-Time PCR System	QuantStudio 5 Real-Time PCR System			
Sample capacity (wells)	96	96 or 384			
Reaction volume	0.1 mL block: 10–30 μL 0.2 mL block: 10–100 μL	96-well 0.1 mL block: 10–30 μL 96-well 0.2 mL block: 10–100 μL 384-well block: 5–20 μL			
Excitation source	Bright white LED				
Optical detection	4 coupled filters	96-well: 6 decoupled filters 384-well: 5 coupled filters			
Excitation/detection range	450–600 nm/500–640 nm	96-well: 450–680 nm/500–730 nm 384-well: 450–650 nm/500–700 nm			
Multiplexing	Up to 4 targets	96-well: up to 6 targets 384-well: up to 5 targets			
Maximum block ramp rate	0.1 mL block: 9.0°C/sec 0.2 mL block: 6.5°C/sec	96-well 0.1 mL block: 9.0°C/sec 96-well 0.2 mL block: 6.5°C/sec 384-well block: 6.0°C/sec			
Average sample ramp rate	3.66°	C/sec			
Temperature uniformity	0.4	0.4°C			
Temperature accuracy	0.2	5°C			
Compatible dyes	FAM™/SYBR™ Green, VIC™/JOE™/HEX™/ TET™, ABY™/NED™/TAMRA™/Cy®3, JUN™, ROX™/Texas Red™	FAM/SYBR Green, VIC/JOE/HEX/TET, ABY/NED/TAMRA/Cy3, JUN, ROX/ Texas Red, Mustang Purple™, Cy®5/ LIZ™, Cy®5.5			
Security, auditing, and e-signature (SAE) features	No	Yes, with no additional fees			

## Flexible, powerful secondary analysis software

Applied Biosystems™ Analysis Modules are innovative cloud-based data analysis applications that bring together multiple data sets in one convenient place and render them in stunning data visualizations for enhanced analysis and insights (Figures 3–5).

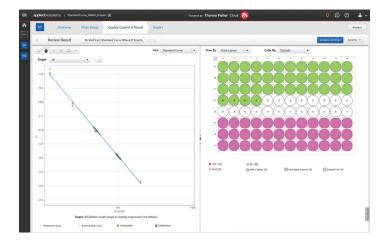


Figure 3. Absolute quantification module for gene expression analysis. The module enables analysis of genes of interest with the use of a standard curve. Additional flexibility is achieved by importing standard curves from other experiments.

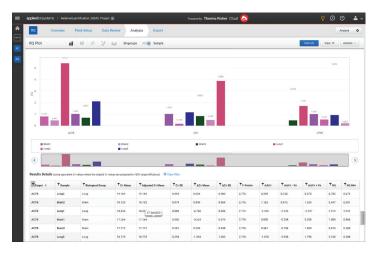


Figure 4. Relative quantification module for gene expression analysis. With this module, you can customize groupings of data within projects for a thorough comparison of data. The module also includes integrated correlation, volcano, and cluster plot analysis, with the ability to drill down to amplification plots.

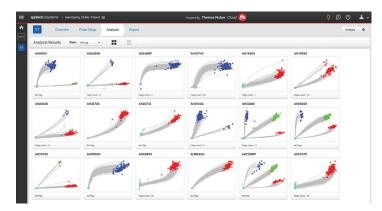


Figure 5. Genotyping analysis module. This module expands on existing Applied Biosystems™ TaqMan® Genotyper™ Software with improved visuals and integrated traces of allelic discrimination plots. The module allows for thorough quality control of single-nucleotide polymorphism (SNP) assays to accurately reflect true signals vs. background noise.

## High-quality data for a variety of applications

Utilizing proven Applied Biosystems™ OptiFlex™ technology and VeriFlex™ Blocks, QuantStudio 3 and 5 systems offer optimal data accuracy and sensitivity (Figure 6). Applications include analysis of gene expression, microRNAs and noncoding RNAs, SNPs, copy number variation, somatic mutations, drug metabolism enzymes, and protein expression.

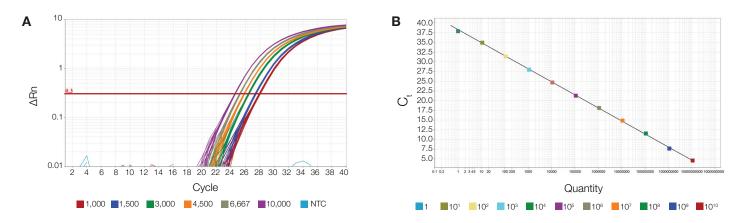



Figure 6. The QuantStudio 3 and 5 systems provide sensitive detection and high-confidence target discrimination down to 1.5-fold differences. (A) Amplification plots for 1.5-fold dilutions of a KAZ plasmid amplified with the Applied Biosystems<sup>®</sup> PE2 TaqMan<sup>®</sup> Assay under fast run conditions using Applied Biosystems<sup>®</sup> TaqMan<sup>®</sup> Fast Advanced Master Mix. Quantities assayed, and C<sub>t</sub> (SD): 1,000 copies, 27.9 (0.063); 1,500 copies, 27.4 (0.059); 3,000 copies, 26.4 (0.060); 4,500 copies, 25.8 (0.047); 6,667 copies, 25.2 (0.049); 10,000 copies, 24.5 (0.041). NTC = no-template control. (B) Standard curve generated from the C<sub>t</sub> values.



## Assay flexibility to support your application

The QuantStudio 3 and 5 systems support probe-based assays as well as intercalating dyes (Figures 7–9). TaqMan probe-based assays, developed with powerful algorithms and optimized master mixes, enable outstanding specificity and sensitivity. Applied Biosystems™ SYBR™ Green chemistry is an economical alternative for target identification or initial qualification of assays.

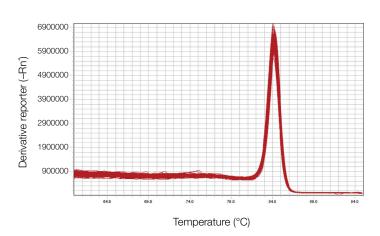




Figure 7. Melt curve analysis using the online version of the software. In this experiment, 96 replicates of human genomic DNA were amplified using Applied Biosystems SYBR Select Master Mix with primers for the RNase P gene, followed by a dissociation step. The reactions were performed under fast run conditions, showing  $C_t$  uniformity with a mean of 25.7 (SD 0.077), and thermal uniformity as measured by the derivative peak with a melting temperature  $(T_m)$  of 84.17°C (SD 0.07°C).

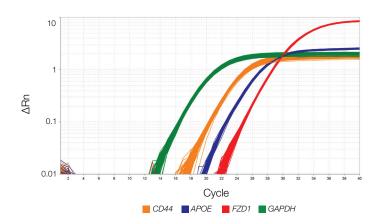




Figure 8. Multiplex gene expression analysis of 4 targets. Whole-plate amplification plots are shown of 96 replicates of cDNA made from universal human RNA (UHR) amplified under fast run conditions using Applied Biosystems™ TaqMan® Multiplex Master Mix with Mustang Purple passive reference dye. Targets and labels: FZD1 labeled with FAM dye, APOE labeled with VIC dye, CD44 labeled with ABY dye, GAPDH labeled with JUN dye.

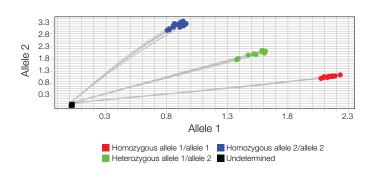




Figure 9. Genotyping analysis that includes cluster plots with data traces. An allelic discrimination plot is shown of 44 gDNA samples and 4 no-template controls (NTCs) genotyped using Applied Biosystems™ TaqMan® SNP Genotyping Assay C\_29086771\_20, with both PCR and allelic discrimination performed on the QuantStudio 5 Real-Time PCR System. The novel use of real-time PCR data to plot SNP cluster progress aids in calling ambiguous samples and reduces run times by displaying the optimal number of cycles necessary for maximum cluster separation.

For more information about TaqMan Assays and formats, go to thermofisher.com/taqman



#### **Ordering information**

Instruments	Cat. No.	Instrument with service—Cat. No.*
QuantStudio 3 system configurations		
QuantStudio 3 Real-Time PCR System (96-well, 0.1 mL block)**	A28136	A33777
QuantStudio 3 Real-Time PCR System (96-well, 0.2 mL block)**	A28137	A33779
QuantStudio 5 system configurations		
QuantStudio 5 Real-Time PCR System (96-well, 0.1 mL block)**	A28138	A33619
QuantStudio 5 Real-Time PCR System (96-well, 0.2 mL block)**	A28139	A33624
QuantStudio 5 Real-Time PCR System (384-well block)**	A28140	A33628

<sup>\*</sup> Extended warranty packages for the QuantStudio 3 and 5 Real-Time PCR Systems include the instrument, SmartStart" Orientation, and a 1-year AB Assurance service plan with 1 planned maintenance (PM) visit. Packages are not available in all countries. Contact your local sales representative for availablility information.

<sup>\*\*</sup> Does not include a computer. Additional Cat. No. are available that include a laptop or desktop computer.

Reagents	Quantity	Cat. No.
TaqMan Fast Advanced Master Mix	5 mL	4444557
TaqMan Fast Advanced Master Mix	50 mL	4444558
PowerUp SYBR Green Master Mix	5 mL	A25742
PowerUp SYBR Green Master Mix	50 mL	A25743
SuperScript IV VILO Master Mix	500 reactions	11756500
High-Capacity RNA-to-cDNA Kit	50 reactions	4387406
qPCR plastics	Quantity	Cat. No.
MicroAmp Optical 96-Well Reaction Plate	10 plates	N8010560
MicroAmp EnduraPlate Optical 96-Well Clear Reaction Plates with Barcode	20 plates	4483354
MicroAmp Fast Optical 96-Well Reaction Plate, 0.1 mL	10 plates	4346907
MicroAmp EnduraPlate Optical 96-Well Fast Clear Reaction Plates with Barcode	20 plates	4483485
MicroAmp Optical 384-Well Reaction Plate with Barcode	50 plates	4309849
MicroAmp EnduraPlate Optical 384-Well Clear Reaction Plates with Barcode	20 plates	4483285
MicroAmp Optical Adhesive Film	100 covers	4311971
Instrument qualification (IQ), operational qualification (OQ),		
and instrument performance verification (IPV) services <sup>†</sup>	Quantity	Cat. No.
IQ/OQ/IPV Service for QuantStudio 3 Real-Time PCR Systems, 96-well, 0.1 mL block	1 service	A28481
IQ/OQ/IPV Service for QuantStudio 3 Real-Time PCR Systems, 96-well, 0.2 mL block	1 service	A28480
IQ/OQ/IPV Service for QuantStudio 5 Real-Time PCR Systems, 96-well, 0.1 mL block	1 service	A28483
IQ/OQ/IPV Service for QuantStudio 5 Real-Time PCR Systems, 96-well, 0.2 mL block	1 service	A28482
IQ/OQ/IPV Service for QuantStudio 5 Real-Time PCR Systems, 384-well block	1 service	A28484

 $<sup>^{\</sup>dagger}$  OQ/IPV service is not available in all countries. Contact your local sales representative for availability information.



#### Find out more at thermofisher.com/quantstudio3-5